

2.8 Market Failure: Externalities & Common Pool (Access) Resources

Contents

- ★ 2.8.1 Market Failure
- ★ 2.8.2 Negative Externalities
- ★ 2.8.3 Positive Externalities
- ★ 2.8.4 Common Pool (Access) Resources
- ★ 2.8.5 Government Intervention to Address the Market Failure
- ★ 2.8.6 Other Interventions to Address the Market Failure

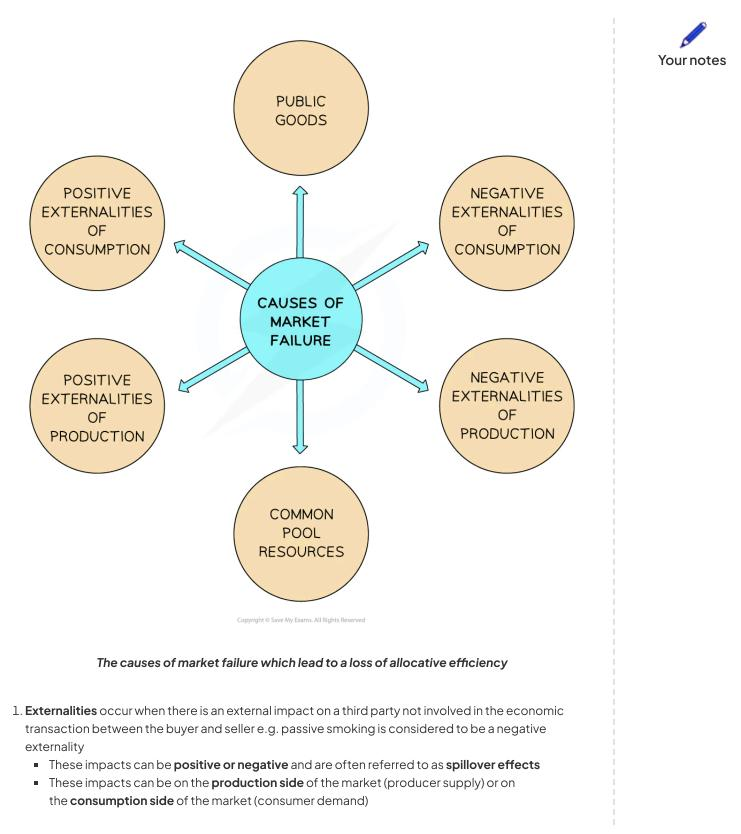


2.8.1 Market Failure

Understanding Market Failure

- In a free market, the price mechanism determines the most efficient allocation of scarce resources in response to the competing wants and needs in the marketplace
 - Scarce resources are the factors of production (land, labour, capital, enterprise)
- Free markets often work very well
- Sometimes they do not and there is then a less-than-optimum allocation of resources, from the point of view of society. This is called Market Failure





Page 3 of 42

SaveMyExams

- 2. Public goods are beneficial to society but would be **under-provided by a free market** e.g. flood defences
 - There is little opportunity for sellers to make profits from providing these goods/services as they are non-excludable and non-rivalrous in consumption
- 3. Common pool resources are resources with no private ownership, they are collectively shared and are finite (used up) in consumption e.g. fishing grounds off the coast of Maine
 - These resources are non-excludable
 - They are rivalrous (limited in supply)
- From society's point of view, in each of these cases, there is a lack of efficiency in the allocation of resources
 - Sometimes there is an over-provision of goods/services which are harmful (demerit goods) and therefore an over-allocation of the resources (factors of production) used to make these goods/services e.g. cigarettes
 - Sometimes there is an under-provision of the goods/services which are beneficial (public goods and merit goods) and therefore an under-allocation of the resources (factors of production) used to make these goods/services e.g. schools
 - In the case of common pool resources there is **an overuse** of a finite resource
- Market failure occurs when there is a lack of allocative efficiency from the point of view of society





Socially Optimum Output & Allocative Efficiency

Key terminology used to explain market failure diagrams

1. Marginal private benefit (MPB)

The additional benefit received from the consumption or production (output) of one additional unit of output

2. Marginal private cost (MPC)

The additional cost incurred through the consumption or production (output) of one additional unit of output

3. Marginal social benefit (MSB)

The benefit to society received from the consumption or production (output) of one additional unit of output. It is the sum of the **private benefits plus the external benefits**

4. Marginal social cost (MSC)

The cost to society incurred through the consumption or production of one additional unit of output. It is the sum of the **private costs plus the external costs**

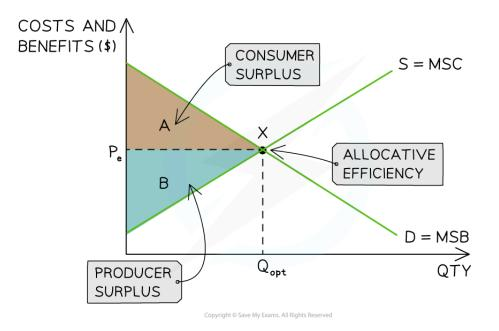
Socially optimum output

- The socially optimum output occurs at the level of output where the marginal social benefit (MSB) = marginal social cost (MSC)
 - This level of output considers where the market should be, if the market failures were accounted for
 - This level of output is desired as there is no market failure

Allocative efficiency from society's point of view



Your notes



At the point of allocative efficiency, community surplus is maximised

Diagram Analysis

- The Y-axis is labelled costs/benefits (instead of price)
- The supply curve is labelled **S=MSC** as it represents the social cost
- The demand curve is labelled **D=MSB** as it represents the social benefit
- The socially optimum level of output is at Q_{opt} the point at which all external costs or benefits are accounted for
- There is allocative efficiency at Q_{opt} as this is where the community surplus (consumer + producer surplus) is maximised

😧 Examiner Tip

When we consider market failure, **our analysis focuses on the level of output and the resources used to generate that level of output.** It is less about the price of the product (high or low): although manipulating the price (e.g. taxes, subsidies) is one way of addressing the under-allocation or overallocation of resources.

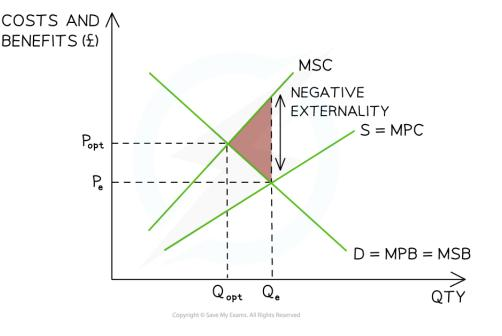
Page 6 of 42

SaveMyExams

2.8.2 Negative Externalities

Negative Externalities of Production

- Negative externalities of production are often created during the production of a good/service
- The market is failing due to over-provision of these goods/services as only the private costs are considered by the producers and not the external costs
 - If the external costs were considered, the supply would decrease and they would be sold at a higher price
 - Common examples include air pollution, water contamination, health problems in local communities



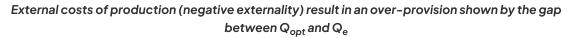


Diagram Analysis


- The marginal social benefit (MSB) is assumed to be equal to the marginal private benefit (MPB) as the focus is on the producer side of the market
- The free-market equilibrium can be seen at P_eQ_e . This is where the **MPC = MSB**
- The larger the external costs in production, the larger the gap between the MPC and the marginal social cost (MSC)

Page 7 of 42



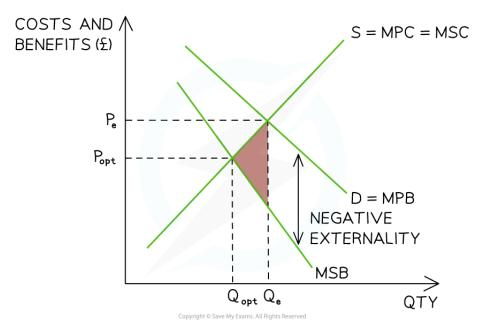
- The optimum allocation of resources from society's point of view, would generate an equilibrium where MSB = MSC
 - This can be found at PoptQopt
 - There is **no market failure** at this equilibrium
- The free market is failing due to over-provision of this good/service equal to Qe-Qopt
- The factors of production used to manufacture this over-provision represent a welfare loss to society (pink triangle)
- To be socially efficient, fewer factors of production should be allocated to producing this good/service
- There is an opportunity for **government intervention** (indirect taxes, legislation, regulation etc.), to force this market to be more **socially efficient**
- Any intervention that reduces the welfare loss will be beneficial





Negative Externalities of Consumption

- Negative externalities of consumption are often created during the consumption of a good/service e.g. the waste generated outside fast food outlets often has to be cleaned up and paid for using taxpayers' funds
- The market is failing due to over-consumption of these goods/services as only the private costs are considered by the consumers and not the external costs
 - If the external costs were considered, demand would decrease and they would be sold at a lower price
 - Common examples include cigarettes, alcohol, fatty foods, single-use plastic products etc.



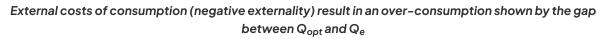


Diagram Analysis

- The marginal social cost (MSC) is assumed to be equal to the marginal private cost (MPC) as the focus is on the consumer side of the market
- The free-market equilibrium can be seen at P_eQ_e . This is where the **MPB = MSC**
- The larger the external costs in consumption, the larger the gap between the MPB and the marginal social benefit (MSB)
- The optimum allocation of resources from society's point of view, would generate an equilibrium where MSB = MSC

Page 9 of 42



SaveMyExams

- This can be found at PoptQopt
- There is **no market failure** at this equilibrium
- The free market is failing due to over-consumption of this good/service equal to Qe-Qopt
- The factors of production used to manufacture this over-consumption represent a welfare loss to society (pink triangle)
- To be socially efficient, fewer factors of production should be allocated to producing this good/service
- There is an opportunity for **government intervention** (indirect taxes, legislation, regulation etc.), to force this market to be more **socially efficient**
- Any intervention that **reduces the welfare loss** will be beneficial

Demerit Goods

- Demerit goods are goods which have external costs in consumption
 - These goods are usually addictive and harmful for consumers e.g. gambling, alcohol, drugs, sugary foods/drinks
 - Governments often have to **regulate** these goods in such a way that they raise the prices and/or limit the quantity demanded
- The **activities of producers** can generate significant external costs e.g. pollution caused by coalburning power stations during the production of electricity
 - However, electricity is considered to be a merit good
 - The smoke is a by-product and not a good/service
- For this reason, economists usually consider **demerit goods** to be goods used in **consumption**

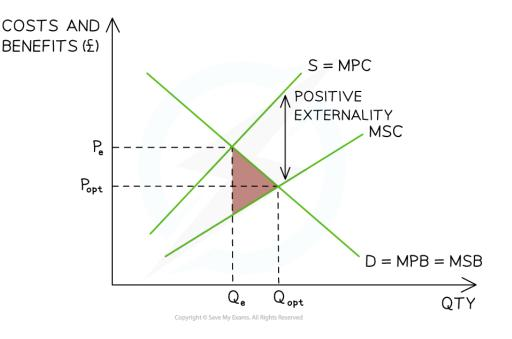


SaveMyExams

2.8.3 Positive Externalities

Positive Externalities of Production

- Positive externalities of production are sometimes created during the production of a good/service
- The market is failing due to under-provision of these goods/services as only the private benefits are considered by the producers and not the external benefits
 - If the external benefits were considered, the supply would increase and they would be sold at a lower price
 - E.g. The production of honey increases the amount of bees in an area which **increases pollination** potentially helping other food producers in the area



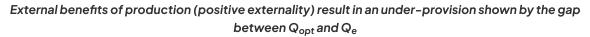


Diagram Analysis

- The marginal social benefit (MSB) is assumed to be equal to the marginal private benefit (MPB) as the focus is on the producer side of the market
- The free-market equilibrium can be seen at P_eQ_e . This is where the **MPC = MSB**
- The larger the external benefits in production, the larger the gap between the MPC and the marginal social cost (MSC)

Page 11 of 42

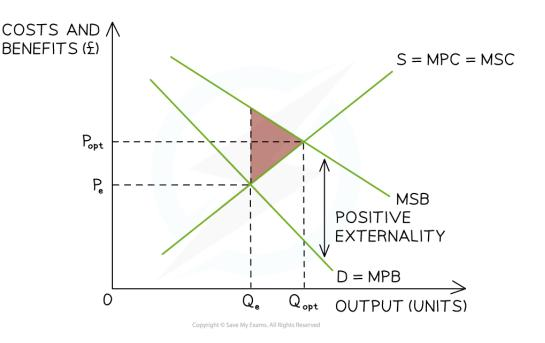


- The optimum allocation of resources from society's point of view would generate an equilibrium where MSB = MSC. This can be found at P_{opt}Q_{opt}. There is no market failure at this equilibrium
- The free market is failing due to **under-provision** of this good/service equal to Q_{opt-}Q_e
- There is a welfare loss to society (pink triangle) as the external benefits could be further maximised
- To be socially efficient, more factors of production should be allocated to producing this good/service
- There is an opportunity for **government intervention** (indirect taxes, legislation, regulation etc.), to force this market to be more **socially efficient**
- Any intervention that **reduces the welfare loss** will be beneficial



Positive Externalities of Consumption

- Positive externalities of consumption are created during the consumption of a good/service (merit goods)
- The market is failing due to **under-consumption** of these goods/services as only the **private benefits** are considered by the consumers and not the external benefits
 - If the external benefits were considered, the demand would increase and they would be sold at a higher price
 - E.g. Vaccinations protect those who receive them, but also prevent the spread of disease to others around them



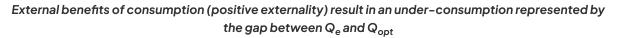


Diagram Analysis

- MSC is assumed to be equal to the MPC as the focus is on the consumer side of the market
- The free-market equilibrium can be seen at P_eQ_e . This is where the MPB = MSC
- The larger the external benefits in consumption **(positive externality)**, the larger the gap between the MPB and MSB
- The optimal allocation of resources from society's point of view would generate an equilibrium where MSB = MSC. This can be found at P_{opt}Q_{opt}. There is no market failure here
- The free market is failing due to an under-consumption of this good/service equal to Qopt Qe
- More factors of production should be allocated to producing the optimal quantity as societal welfare will be gained (pink triangle)

Page 13 of 42



- There is an opportunity for government intervention (subsidies, partial provision etc.) to force this market to be more socially efficient
- Any intervention that gains welfare will be beneficial

😧 Examiner Tip

Memorise this distinction and it will help you to draw the correct diagram and to provide appropriate analysis.

When the external benefit or cost is on the producer side, there will be two supply curves.

When the benefit or cost is on the consumer side, there will be two demand curves.

Merit Goods

- Market Failure occurs when free market activity results in a less than optimum allocation of resources from the point of view of society
- Merit goods are beneficial to society but consumers under-consume them as they do not fully recognise the private or external benefits. E.g. Vaccinations, education, electric cars
- They are under-provided in a market and their consumption generates both private and/or external benefits
- Governments often have to subsidise these goods in order to lower the price and/or increase the quantity demanded



Your notes

2.8.4 Common Pool (Access) Resources

Definition & Characteristics

- Common pool (access) resources are those that are non-excludable but rivalrous in consumption
- Non-excludable means that anyone can access these resources without having to pay for them
 - This usually occurs because no one owns the resource (no private ownership)
- Rivalrous means that these resources can be used up
 - As one individual or firm uses them, it reduces the opportunity for others to use them
 - They are finite in supply
- The **tragedy of the commons** (as explained by Garret Hardin in 1968) occurs when common pool resources are used in production in an unsustainable way
 - This creates negative externalities of production
 - The external costs of production often include pollution, environmental damage and resource depletion which prevents future generations from benefitting in the same way
- Typical examples of common pool resources include
 - Ocean fishing (especially in international waters)
 - Communal grazing land
 - Water sources such as rivers
 - Natural forests and rainforests

Real World Example of the Tragedy of the Commons

- The Darién Gap is in Panama and is located on the border with Columbia
- This area is one of the most impregnable rainforests on the planet and is inhabited by indigenous tribes, drug traffickers, and para-military organisations



The Darién Gap is a common pool resource

Background

- The Darién Gap is the only area where the 19,000km Pan American highway from Ushuaia (Argentina) to Prudhoe Bay (Alaska) is interrupted: a 62-mile gap
- Illegal logging has been steadily increasing
- The most valuable resource in the forest is the Rosewood Cocobolo tree which sells in Panama for \$4,000 per m³ but in China for \$12,000 per m³: this scarce resource is rapidly being depleted
- Loggers use the **river system** to penetrate deep into the forest

Page 16 of 42



- Once the forest canopy is thinner, they bring in bulldozers and create **illegal roads** to speed up the extraction
- When they have left, palm oil entrepreneurs move in and plant palm oil trees
- Despite laws in place to protect the forest, there is **no enforcement and corruption is common**
- Hundreds of tons are shipped each year to China
- The indigenous tribes are **waging war with the illegal loggers** and there are frequently violent clashes and deaths

Solutions

- Several solutions have already been attempted by the indigenous community, including
 - Collective self-governance of the area
 - Forest mapping using drones
 - Using drones to gather video footage of the identity of the illegal loggers
 - Appeal to the government by the three indigenous tribes for legal ownership rights to the land
 - Appealing for the creation and enforcement of international agreements on the sale of illegal timber



Evaluating Solutions to Common Pool Resources (in the Darién Gap)

An Evaluation of the Solutions used to Address The Tragedy of the Commons in the Darién Gap



Solution	Advantages	Disadvantages
Collective self-governance The tribes can come together and attempt to govern the land which they consider to be their homeland. They can work together to stop illegal activity	 Working together can provide a common purpose and build a community The tribes understand the land best and know how and where to best restrict the activities of the illegal loggers This activity can provide employment within the tribes The resources can be protected and sued in a sustainable way 	 The illegal loggers are violent and armed with automatic weapons so violence is almost a certainty The tribes have fewer resources (weapons, machinery, money) than the illegal loggers so struggle to limit their activity Attempts to slow down extraction may actually increase the pace of extraction as the illegal loggers are feeling more pressure to get the job done
Appeal to the government for legal ownership rights of tribal land So far, about 40% of the land has been granted to the tribes	 The owners are legally entitled to defend their land Legal rights of property ownership can be enforced by law Illegal logging is now theft and the tribes have hired lawyers to prosecute individuals and firms involved Some illegal loggers have been imprisoned 	 Corruption remains high. The profits from illegal logging are so high that firms and individuals involved easily pay bribes to officials who are meant to represent the legal process The illegal loggers ignore the land owners and violent clashes continue to occur
International Agreements A global solution, enforceable by law helps to reduce illegal behaviour	 Global agreements to protect indigenous flora and fauna exist In 2018 Interpol seized 200 m³ of wood headed for Hong Kong 	 Loggers up their game and avoid detection Not all countries follow the law and in this case, China actively



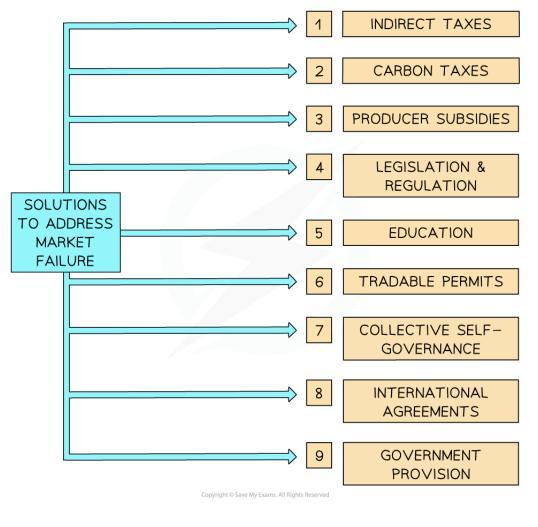
 ${\sf Head \, to}\, \underline{{\sf www.savemyexams.com}}\, {\sf for \, more \, awe some \, resources}$

	which were violating these agreements	 ignore it so as to get their hands on this resource Only really effective when all countries sign up for it and when the law enforcement agencies in each country are active and free from corruption 	Your notes
--	--	--	------------

2.8.5 Government Intervention to Address the Market Failure



Common Types of Intervention to Address Market Failure



Methods used to address market failure

1. Indirect (Pigouvian) taxes

A Pigouvian tax is a tax placed on a product with harmful side effects (named after Arthur Pigou), so as to increase its price and reduce the quantity demanded or the supply. Useful to address market failure where goods are over-provided

Page 20 of 42

SaveMyExams

2. Carbon taxes

A tax that producers who emit greenhouse gases have to pay. It sets a price on the carbon content forcing producers to pay for each ton of emissions. This raises their costs of production and should reduce supply. Useful to address market failure in markets where there's high a carbon footprint

3. Producer subsidies

The government gives firms a fixed amount of money per unit produced in order to lower production costs and/or increase output of the product. Useful to address market failure where goods are under-provided or consumed

4. Legislation and regulation

The government creates new laws (e.g. no single-use plastic bags) and then creates an agency (e.g. environment agency) to regulate those laws. Useful to address market failure where goods are overprovided or consumed

5. Education

The government funds advertising and education programs to educate the public on the dangers (or sometimes the benefits) of certain products e.g. anti smoking campaigns. Useful to address market failure caused by the existence of merit and demerit goods

6. Tradable permits

A mechanism which provides firms who emit greenhouse gases the option to buy a **permit to pollute** when it is required. This increases their costs of production and should reduce supply. If firms have permits that are no longer needed they are able to sell them to other firms

7. International agreements

These are useful for issues which are global in nature and require a globally coordinated response e.g. COP 27 agreements on climate change. Useful to address market failure where the tragedy of the commons is occurring and the global trade in demerit goods

8. Collective self-governance

Occurs when communities come together to take control of common pool resources in an attempt to deal with the negative externalities associated with their use

9. Government provision

Governments will often choose to directly provide certain goods/services (merit goods) in order to ensure that everyone in society has the same access. Useful to address market failure where goods are under-provided



Examiner Tip

Market Failure is one of the most frequently examined topics in your exams. Expect 10 and 15-mark essays in Paper 1. Paper 2 may include definition questions, short explanations, diagram-only questions, diagrams with explanations: and/or an essay question.

Take your time working through this sub-topic ensuring you understand each diagram. If you can draw and explain the diagrams (solutions included), then you are fairly well prepared. If you can also evaluate each solution using a real-world example, then you are very well prepared.

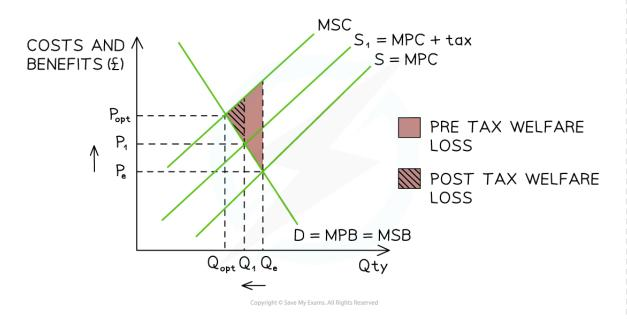


Indirect (Pigouvian) Taxes

- A **Pigouvian tax** is a tax placed on a product with harmful side effects (named after Arthur Pigou), so as to increase its price and reduce the quantity demanded or the supply
- The aim of this tax is to make the individual or firm causing the externality to pay for it the so-called polluter pays principle
- An indirect tax can be either ad valorem or specific

1. Specific Tax on a Negative Externality of Production

Governments frequently tax firms that pollute or create external costs in production



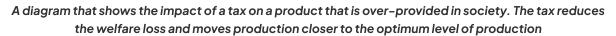


Diagram Analysis

- The free-market equilibrium is at P_eQ_e where MSB = MPC
 - Market failure exists as MSC > MSB at equilibrium
 - Optimum level of output is at Q_{opt}
 - There is over-provision of this product equal to Qe Qopt
- A specific tax shifts the supply curve left from $S \rightarrow S_1$ as it increases the costs of production
 - The tax does not completely eradicate the welfare loss but moves the market closer to the optimum level of output (Q_{opt})

Page 23 of 42

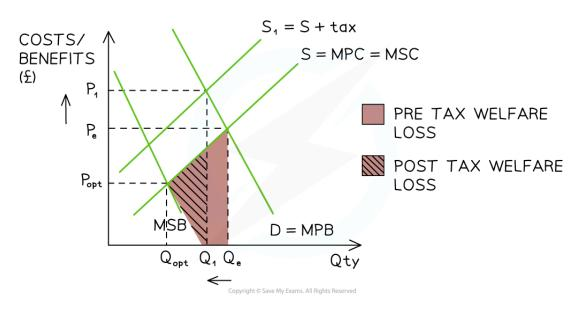


SaveMyExams

- The welfare loss has been reduced as shown in the diagram
- The **new** market equilibrium is at **P**₁**Q**₁
 - This is a higher price and less output
 - There is less **over-provision** and so less market failure
 - The external costs have been reduced

2. Specific Tax on a Negative Externality of Consumption

 Governments frequently tax demerit goods such as cigarettes, alcohol, fatty foods, and polluting vehicles



A diagram that shows the impact of a tax on a product that is over-consumed in society. The tax reduces the welfare loss and moves consumption closer to the optimum level of production

Diagram Analysis

- The free-market equilibrium is at P_eQ_e where MPB = MSC
 - Market failure exists as MSC > MSB at equilibrium
 - The optimum level of consumption is at Qopt
 - There is over-consumption of this product equal to Qe Qopt
- A specific tax shifts the supply curve left from $S \rightarrow S_1$ as it increases the costs of production
 - The tax does not completely eradicate the welfare loss but moves the market closer to the optimum level of output (Q_{opt})
 - The welfare loss has been reduced as shown in the diagram

Page 24 of 42



- The **new** market equilibrium is at P_1Q_1
 - This is a higher price and lower output
 - There is less **over-consumption** and so less market failure
 - The external costs have been reduced and the market is closer to the socially optimum level of output Q_{opt}

Evaluating the use of Indirect Taxes to Address Market Failure

The Advantages & Disadvantages of Indirect Taxes

Advantages	Disadvantages
 Those causing the external costs pay for them - this is fair The taxes raise the price & reduce the quantity demanded of demerit goods creating a more efficient allocation of resources They reduce the external costs of consumption & production Raises revenue for government programs 	 The effectiveness of the tax in reducing the use of demerit goods depends on the price elasticity of demand (PED) Many consumers who purchase products that are price inelastic in demand will continue to do so It may help create illegal markets as consumers seek to avoid paying the taxes Producers may be forced to lay off some workers as output falls due to the higher prices

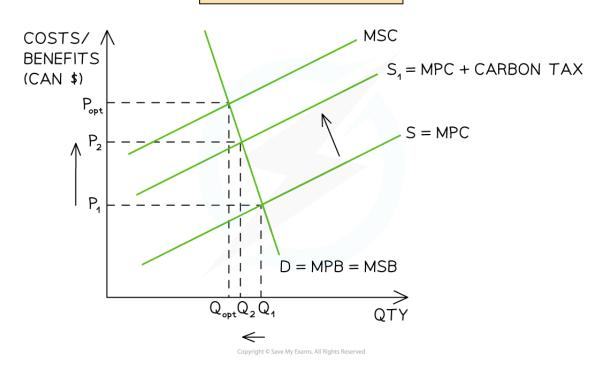


Your notes

Carbon Taxes

- A carbon tax is a tax on producers who emit greenhouse gases
- The tax sets a price on the carbon content forcing producers to pay for each ton of carbon dioxide (CO₂) emissions
- The tax raises their costs of production and should reduce the supply
- This tax is useful in addressing market failure associated with atmospheric pollution

CANADA CARBON TAX



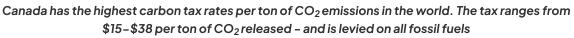


Diagram Analysis

- The free-market equilibrium is at P₁Q₁ where MSB = MPC
 - Market failure exists as MSC > MSB at equilibrium
 - The optimum level of output is at Q_{opt}
 - There is over-provision of this product equal to Q₁ Q_{opt}
- The carbon tax raises the cost of production for producers
 - This causes the supply curve to shift left from S→S₁, reducing the level of supply

Page 26 of 42

- The tax does not completely eradicate the welfare loss but moves the market closer to the optimum level of output (Q_{opt})
- The welfare loss to society has been reduced
- The **new** market equilibrium is at P_2Q_2
 - This is a higher price and lower output
 - There is less **over-provision** and so less market failure
 - The external costs have been reduced

Evaluating the use of Carbon Taxes to Address Market Failure

The Advantages and Disadvantages of Carbon Taxes

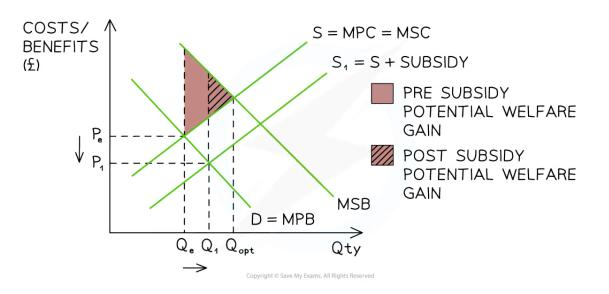
Advantages	Disadvantages
 Raises the costs of production for carbon emitting firms and reduces the supply of goods produced in a way that is harmful to the environment Reduces external costs of fossil fuel production This tax will encourage firms to consider investing in pollution abatement technology: if the cost of new technology is lower than the price of the tax then the investment is likely to go ahead Raises revenue for government programs 	 The effectiveness of the tax in reducing the supply depends on the price elasticity of demand (PED) for goods produced using fossil fuels (e.g. electricity) If the good is inelastic in demand, consumers will continue to purchase it at high prices and the reduction in quantity supplied will be relatively small This can be seen on the diagram above where a large increase in price from P₁→ P₂ resulted in a small decrease in quantity supplied from Q₁→ P₂ Some firms may be unable to pay the increased tax and may go out of business Producers may be forced to lay off some workers as output falls due to the higher prices



Your notes

Subsidies

• Governments frequently use subsidies to encourage production/consumption of merit goods such as energy-efficient products, electric vehicles, healthcare, and education



A diagram that shows the impact of a subsidy on a product that is under-consumed in society. The subsidy reduces the welfare loss and moves consumption closer to the optimum level

Diagram Analysis

- The free-market equilibrium is at P_eQ_e where MPB = MSC
 - Market failure exists as MSB > MSC at equilibrium
 - The optimum level of output is at Q_{opt}
 - There is under-consumption of this product equal to Q_{opt} Q_e
- A subsidy shifts the supply curve right from $S \rightarrow S_1$ as it lowers the costs of production
 - It does not completely eradicate the potential welfare gain but moves the market closer to the optimum level of output (Q_{opt})
 - The welfare loss has been reduced as shown in the diagram
- The **new** market equilibrium is at P_1Q_1
 - This is a lower price and higher output
 - There is less under-consumption and so less market failure
 - Some of the external benefits available have been realised

Page 28 of 42

Evaluating the use of Subsidies to Address Market Failure

The Advantages and Disadvantages of Producer Subsidies



Advantages	Disadvantages
 Can be targeted so as to help specific domestic industries Lowers prices and increases demand for merit goods Helps to change destructive consumer behaviour over a longer period of time e.g. subsidising electric cars makes them affordable and helps motorists to see them as an option for the masses, not just the wealthy Can be used to help domestic firms compete internationally 	 Distorts the allocation of resources in markets e.g. it often results in excess supply when used in agricultural markets There is an opportunity cost associated with the government expenditure - could the money have been better used elsewhere? Subsidies are prone to political pressure and lobbying by powerful business interests e.g. most oil companies receive subsidies from their respective governments (despite making \$billions in profits each year) Subsidies can disincetivise firms from becoming more efficient or competitive. They provide extra funds which reduce the need to be more competitive

😧 Examiner Tip

When **evaluating any solution** to market failure always consider the following points as each one could provide the framework for an evaluation paragraph in a 15-mark essay:

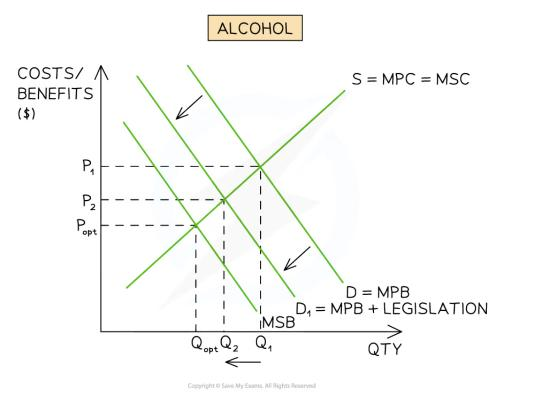
- 1. The challenges involved in measuring externalities e.g. how is the monetary value of the external costs associated with smoking calculated? What should be included and what should be excluded in the calculation?
- 2. **The degree of effectiveness of the solution** e.g. even though the data tells us that raising indirect taxes on demerit goods is the single most effective method, often the problem is so big that it requires a multi-faceted approach which includes taxation, legislation, regulation and education.
- 3. **The impacts on different stakeholders:** the specific groups of people that any solution often impacts are young consumers, older consumers, rich consumers, poorer consumers, workers, firms, society, the environment and governments

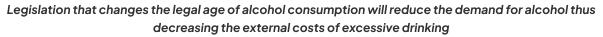
Legislation & Regulation

- Governments create laws (legislation) to limit the harm caused by the external costs of consumption or production
- **Regulatory agencies** are then created to **enforce the law** and monitor that they are not broken
 - **Examples of regulators** in the USA include The Environment Agency, The Food and Drug Administration (FDA), and The State Bank Regulators
- Legislation can aim to influence the consumer side of the market (demand) or the producer side (supply) or both

1. Legislation aimed at the consumer side

- The legal age for drinking alcohol in the USA is 21 while it is only 18 in the UK
- The UK Government could **change the legal age of alcohol consumption** in order to reduce demand and the external costs associated with excessive alcohol consumption





Page 30 of 42



Diagram Analysis

- The free-market equilibrium is at P₁Q₁ where MPB = MSC
 - Market failure exists as **MSC > MSB** at equilibrium
 - The optimum level of consumption is at Qopt
 - There is over-consumption of this product equal to Q1-Qopt
- The introduction of legislation that changes the legal age for alcohol consumption from 18 to 21 shifts the demand curve left from D → D₁ as it reduces the effective population able to consume alcohol
 - The legislation does not completely eradicate the welfare loss but moves the market closer to the optimum level of output (Q_{opt})
 - The welfare loss has been reduced
- The **new** market equilibrium is at P_2Q_2
 - This is a lower price and lower output
 - There is less over-consumption and so less market failure
 - The external costs have been reduced and the market is closer to the socially optimum level of output Q_{opt}

2. Legislation aimed at the producer side

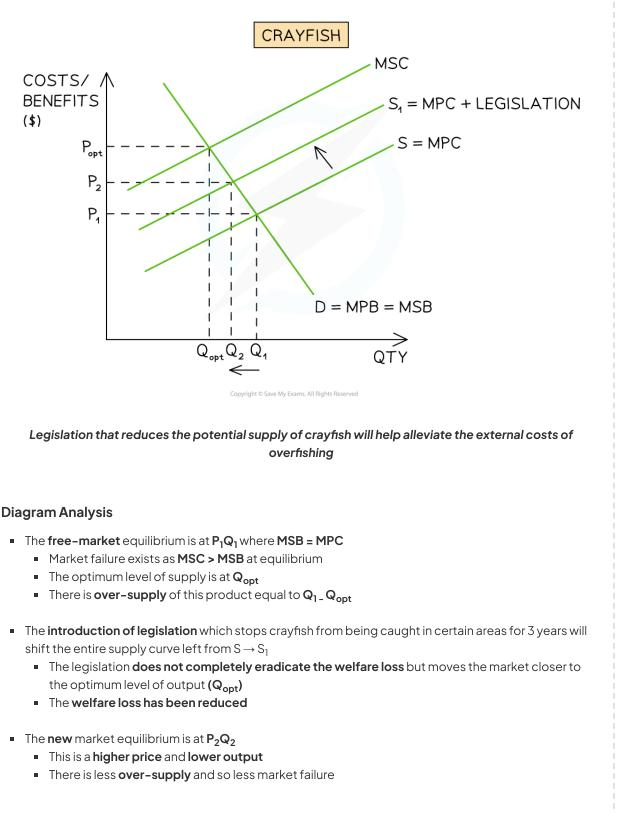
- Crayfish have been overfished off the coast of New Zealand (NZ)
- The NZ Minister of Fisheries (the regulator) is planning on closing certain crayfishing areas for a period of three years in order to allow the external costs (possible extinction in some areas) to be reduced




🔶 Save My Exams

Head to www.savemyexams.com for more awesome resources

Your notes



Page 32 of 42



 The external costs have been reduced and the market is closer to the socially optimum level of output Q_{opt}



Evaluating the use of Legislation & Regulation to Address Market Failure

The Advantages and Disadvantages of Legislation and Regulation

Advantages	Disadvantages
 The new laws can be targeted on specific markets Individuals or firms may be fined/imprisoned for breaking the rules e.g. selling cigarettes to minors is a punishable offence They help to reduce the external costs of demerit goods or harmful production activities Fines can generate extra government revenue 	 Enforcing laws requires the government to hire more people to work for the regulatory agencies Enforcing laws can be difficult as it is a complex process to determine if firms/consumers are breaking the laws The regulation may create underground (illegal) markets which could generate even higher external costs on society Some of the laws may be unpopular with large corporations who wield political power Some of the laws may be unpopular with voters to the point where it may influence their vote in the next election

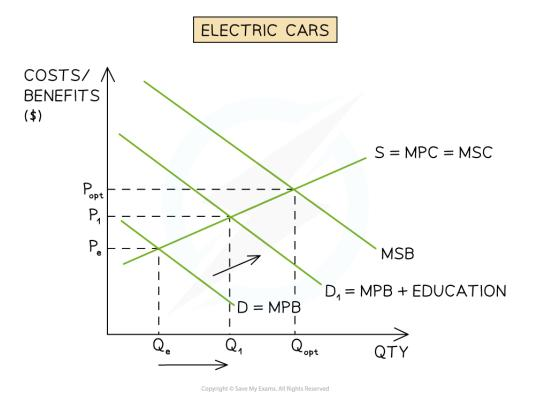
Your notes

Education

- Raising awareness of the external benefits or costs associated with the consumption of a good/service is an effective long-term method of changing consumer behaviour
- Education campaigns happen in many different ways including social media advertising, television, newspaper and radio advertising, provision of brochures at Government-owned buildings (e.g. libraries)

1. Educating consumers on the benefits of merit goods

 Educating consumers on the benefits of merit goods will increase consumption of goods with external benefits (e.g. electric cars, energy-efficient heating systems)



Educating consumers on the external benefits of electric cars will increase their marginal private benefit and demand will increase

Diagram Analysis

The free-market equilibrium is at PeQe where MPB = MSC

Page 34 of 42

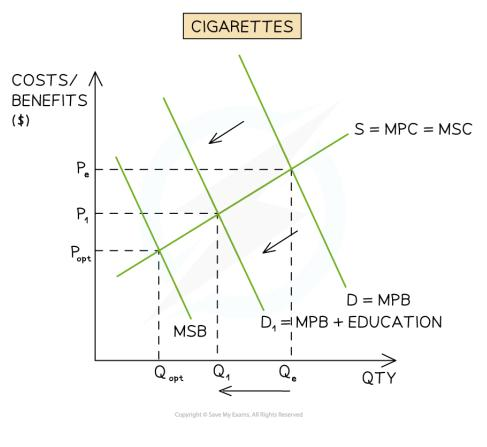
SaveMyExams

- Market failure exists as MSB > MSC at equilibrium
- The optimum level of consumption is at Qopt
- There is under-consumption of electric cars equal to Qe Qopt
- The introduction of an education campaign which promotes the external benefits of using electric cars (less CO₂ pollution) shifts the demand curve right from D→D₁ as consumers want to act positively towards emissions levels and climate change
 - The education does not completely eradicate the welfare loss but moves the market closer to the optimum level of output (Q_{opt})
 - The welfare loss has been reduced
- The **new** market equilibrium is at **P**1Q1
 - This is a **higher price** and **output**
 - There is less under-consumption and so less market failure
 - The external benefits have been recognised and the market is closer to the socially optimum level of output Q_{opt}

2. Educating consumers on the dangers of consuming demerit goods

- Educating consumers on the dangers of consuming demerit goods will decrease the consumption of goods with external costs (e.g. cigarettes, alcohol, drugs, single-use plastics)
- Demerit goods are usually addictive but even small decreases in consumption are still worthwhile

Your notes



Educating consumers on the external costs of demerit goods will decrease their marginal private benefit and demand will decrease

Diagram Analysis

- The free-market equilibrium is at PeQe where MPB = MSC
 - Market failure exists as **MSC > MSB** at equilibrium
 - The optimum level of consumption is at Qopt
 - There is over-consumption of cigarettes equal to Qe Qopt
- The introduction of an education campaign which raises awareness of the external costs of smoking (e.g. passive smoking, cigarette stump pollution) shifts the demand curve left from D→D₁ as consumers weigh their actions more carefully
 - The education does not completely eradicate the welfare loss but moves the market closer to the optimum level of output (Q_{opt})
 - The welfare loss has been reduced
- The **new** market equilibrium is at **P**1Q1
 - This is a lower **price** and **output**

Page 36 of 42

SaveMyExams

- There is less **over-consumption** and, therefore less market failure
- The external costs have been recognised and the market is closer to the socially optimum level of output Q_{opt}



Evaluating the use of Education to Address Market Failure

The Advantages and Disadvantages of using Education

Advantages	Disadvantages
 Changing the marginal private benefit associated with the consumption of a product is one of the most powerful ways to influence quantity demanded in the long term The amount governments spend in raising awareness is usually far less than the savings they generate in the long term e.g. reduced State healthcare costs for cancer sufferers as a result of having fewer smokers Education can create positive cultural changes e.g. an anti smoking culture or an anti single plastic use culture Education can, over time, help improve the economic development within a country 	 It takes a long time to change behaviour through education There is an opportunity cost associated with the government spending on the education program Demerit goods are often addictive and as a result, the change in behaviour takes longer Merit goods are often more expensive than consumers would like and so the change in behaviour may take longer (combining education with a subsidy has proven very effective)

Examiner Tip

Market Failure is one of the most frequently examined topics in your exams. Expect 10 and 15-mark essays in Paper 1. Paper 2 may include definition questions, short explanations, diagram-only questions, diagrams with explanations and an essay question.

Take your time working through this section ensuring you understand each diagram. If you can draw and explain the diagram, then you are fairly well prepared. If you can evaluate solutions using a real-world example, then you are very well prepared.

Tradable Pollution Permits Governments calculate an optimum (or preferable) level of pollution They then create a pollution permit market and issue permits to polluting firms This is also known as a Cap and Trade Scheme (CATs) Each permit is typically valid for the emission of one ton of pollutant Firms that pollute more have to buy additional permits from less-polluting firms The price of the permit represents an additional cost of production which reduces the supply This helps to reduce negative externalities of production • The price of the permit changes as it is determined by **demand and supply** If the cost of additional permits is more than the cost of investing in new pollution abatement technology, firms will be incentivised to switch to cleaner technology Firms can then sell their spare permits and gain additional revenue **Evaluating the use of Tradable Permits Evaluation Point** Explanation Challenges involved in the Is extremely difficult to calculate the level of CO₂ emissions in an measurement of externalities economy and this level constantly changes • The initial number of permits is based on this calculation and should ideally be significantly less • If the calculation is too high then the permits will have **no impact** on emissions whatsoever **Degree of effectiveness** It still provides a permit to pollute When the calculations are correct, it can be effective in decreasing emissions and reducing the welfare loss • Larger firms have the resources to buy all the permits while smaller firms struggle. Over time this can effectively create monopolies in polluting industries • If the **demand for the end product** is price inelastic in demand, then firms will pass on the cost of this permit to their consumers in the form of higher prices

2.8.6 Other Interventions to Address the Market Failure

Page 38 of 42



SaveMyExams

Head to <u>www.savemyexams.com</u> for more awesome resources

		Your notes
Consequences for	 Increased costs of production for firms 	rou notes
stakeholders	 Some firms may invest in new technology so that the permits are not required Some firms may no longer be able to compete Some firms may switch their production to countries with no pollution permit scheme Higher prices for consumers 	

International Agreements

- International Agreements aim to address the negative externalities of production and consumption that are global in nature. These agreements typically focus on:
- 1. **Common pool resources** such as international fishing waters e.g. the North East Atlantic Fisheries Commission (NEAFC) is representative of member countries and sets annual limits on fishing in the North East Atlantic
- 2. Environmental and climate change challenges e.g. Cop 27 (the United Nations Framework Convention on Climate Change) has 165 countries working together to reduce global warming
- 3. **Global trade in demerit goods** e.g. the United Nations Office on Drugs and Crime has 27 countries working together to combat organised crime

Advantages	Disadvantages
 Many problems require a globally co-ordinated response and the reduction in welfare loss is greater when countries work together Resources can be pooled and used for the greatest good Levels of international cooperation and interdependence can increase 	 More economically developed countries (MEDCs) have developed using 'dirty technologies'. Less economically developed countries (LEDCs) are under pressure to accept agreements which reduce the use of 'dirty technology' and this may not be realistic as it would decrease their economic growth There are usually no legal consequences to withdrawing from international agreements When new political parties come to power they may seek to change agreements or withdraw from them e.g. President Trump withdrew USA support for the Paris Climate Change agreement

Evaluating the use of International Agreements

Page 40 of 42



Collective Self-governance

 Collective self-governance occurs when the stakeholders in a community work together to combat the negative externalities of production usually associated with common pool resources

Evaluating the use of Collective Self-governance	
--	--

Advantages	Disadvantages
 Working together can provide a common purpose and build a community The community knows how to best manage scarce resources in a sustainable way and it is in their best interests to do so Communities can create employment opportunities related to managing the scarce resources A powerful strategy that has been beneficial to promoting eco (sustainable) tourism in many areas e.g. Borneo rain forests The welfare loss is reduced 	 There can be disagreement about how to best manage the resources Taking back control of common pool resources from multinational corporations or organised crime gangs can be highly confrontational/violent This strategy works better when private property ownership rights are given to the communities for the natural resources around them



Head to <u>www.savemyexams.com</u> for more awesome resources

Government Provision

- Merit goods and public goods are under-provided thus causing market failure
- Public goods are beneficial for society and are not provided by private firms due to the free rider problem
 - They are usually provided free at the point of consumption but are paid for through general taxation
 - Examples include roads, parks, lighthouses, national defence
- Merit goods are beneficial to society but consumers cannot always access them as they are priced out of the market (e.g. private education or healthcare)
- One of the final ways to address the under-provision of goods and services is for governments to provide them

Evaluating the use of Government Provision

Advantages	Disadvantages
 Essential /valuable goods and services are usually provided free at the point of consumption They are accessible to everyone regardless of income These usually provide both private and external benefits to society 	 Paid for through general taxation There is an opportunity cost associated with their provision Products which are free may result in excess demand and long waiting times e.g. procedures at Public hospitals

C C
Your notes