

# $\textbf{IB} \cdot \textbf{SL} \cdot \textbf{Chemistry}$

**Q** 3 hours **?** 18 questions

Structured Questions

# Measuring Enthalpy Change

Difference Between Heat & Temperature / Exothermic & Endothermic Reactions / Energy Profiles / Standard Enthalpy Change / Calorimetry Experiments

Total Marks	/160
Hard (4 questions)	/39
Medium (8 questions)	/69
Easy (6 questions)	/52

Scan here to return to the course

or visit savemyexams.com







# **Easy Questions**

**1 (a)** Chemical reactions can be exothermic or endothermic. State which type of reaction is indicated by a decrease in temperature.

(1 mark)

(b) State the type of reaction in which the energy of the system decreases.

(1 mark)

(c) The reaction of propane with oxygen is represented by the following equation

 $C_3H_8 + 5O_2 \rightarrow 3CO_2 + 4H_2O$   $\Delta H = -2219 \text{ kJ mol}^{-1}$ 

State the classification of the enthalpy change is occurring in this reaction.

(1 mark)

(d) Define the term enthalpy of formation,  $\Delta H_f$ , and state the standard conditions.

(6 marks)



**2 (a)** Define the term enthalpy change of reaction,  $\Delta H_r$ .

	(2 marks)
(b)	The equations below can be identified as any of the following enthalpy changes. Identify the enthalpy change for each reaction.
	• Enthalpy of reaction, $\Delta H_r$
	• Enthalpy of formation, $\Delta H_f$
	• Enthalpy of combustion, $\Delta H_c$
	• Enthalpy of neutralisation, $\Delta H_{neut}$
	$C_2H_5OH (I) + O_2 (g) \rightarrow CO_2 (g) + H_2O (I)$
	$CaSO_3 (s) \rightarrow CaO (s) + SO_2 (g)$
	HCl (aq) + NaOH (aq) $\rightarrow$ NaCl (aq) + H <sub>2</sub> O (l)

# (3 marks)

(c) Hydrochloric acid, HCl (aq), and sodium hydroxide, NaOH (aq), react as follows

HCl (aq) + NaOH (aq)  $\rightarrow$  NaCl (aq) + H<sub>2</sub>O (l)  $\Delta H_r = -57.9 \text{ kJ mol}^{-1}$ 

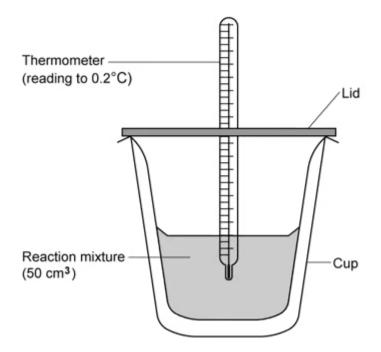
Determine the enthalpy change, in kJ, when 25 cm<sup>3</sup> of 0.5 mol dm<sup>-3</sup> hydrochloric acid reacts with 25 cm<sup>3</sup> of 0.5 mol dm<sup>-3</sup> sodium hydroxide. Give your answer to 2 decimal places.

(2 marks)



**3 (a)** A student set up apparatus for a calorimetry experiment as shown below.

Suggest suitable materials for the lid and cup. Justify your answer.



(3 marks)



(b) The student added excess zinc powder to the cup with 50.0 cm<sup>3</sup> of 1.0 mol dm<sup>-3</sup> copper(II) sulfate solution in a calorimeter. The reaction equation was as follows:

 $Zn(s) + CuSO_4(aq) \rightarrow ZnSO_4(aq) + Cu(s)$ 

The maximum temperature rise was 22.6 °C. Using section 1 of the data booklet, determine the enthalpy of reaction, in kJ. Give your answer to 2 significant figures.

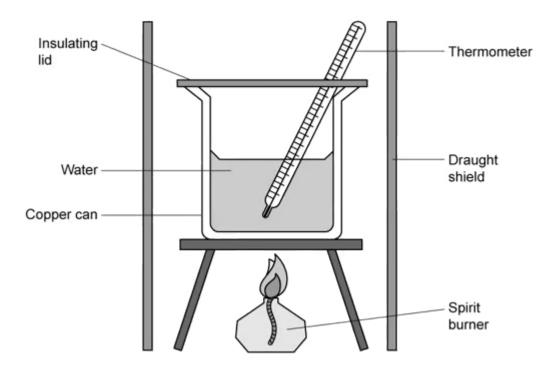
Calculate the energy change, *q* .....

Calculate the number of moles of copper(II) sulfate solution .....

Calculate the enthalpy change of the reaction .....

(3 marks)

(c) Another calorimetry experiment was set up to determine the enthalpy of combustion for ethanol.





Define standard	enthalpy	of com	bustion, $\Delta H_c$ .
-----------------	----------	--------	-------------------------

(2	marks)	
----	--------	--

- (d) 0.61 g of ethanol,  $C_2H_5OH$ , was burned in a spirit burner and used to heat 100 cm<sup>3</sup> of water in a copper calorimeter. The temperature of the water rose by 40 °C.
  - i) Using section 1 and 2 in the data booklet determine the energy, in joules, for this reaction.
  - ii) Convert your answer to part (i) into kilojoules.

[1]

[1]

#### (2 marks)

(e) Calculate the enthalpy change for the combustion of ethanol.

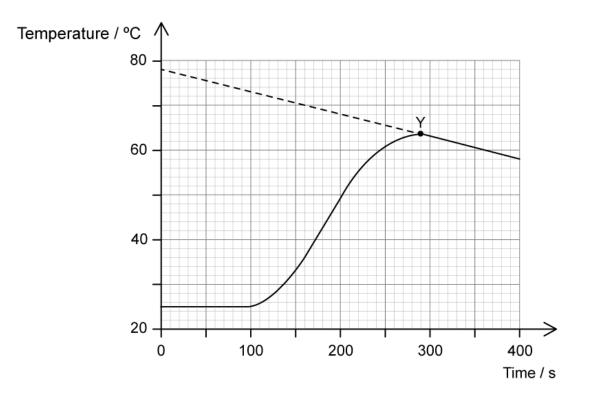
Determine the moles of ethanol .....

Determine the overall enthalpy change .....

(3 marks)



**4 (a)** 4.00 g of powdered iron was reacted with 25.0 cm<sup>3</sup> of 2.00 mol dm<sup>-3</sup> copper(II) sulfate solution in an insulated beaker. Temperature was plotted against time.



Estimate the time at which the powdered iron was added to the beaker.

		(1 mark)
A stu	ident added point Y to the graph.	
i)	State what point Y indicates on the graph.	[1]
ii)	Assuming there is no heat loss in the experiment and the heat change is	[1]
	instantaneous, using the graph, determine the total temperature change.	[2]



(b)

(c) Explain why the student has recorded the temperature of the copper sulfate solution for a period of time before adding the iron powder.

# (1 mark)

(d) The student used the equation  $q = mc\Delta T$  to calculate the enthalpy change for the reaction that took place in the beaker. State the value that the student should use for *m*.



- **5 (a)** During chemical reactions, enthalpy changes occur as bonds are broken and formed.
  - i) Thermal energy is needed to overcome the attractive forces between atoms. In terms of thermal energy, name the process where bonds are broken.

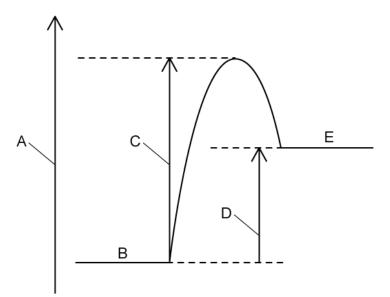
[1]

ii) When bonds are formed, thermal energy is released to the surroundings. In terms of thermal energy, name the process where bonds are made.

[1]

(2 marks)

(b) The energy level diagram for an endothermic reaction is shown below.



Complete the diagram by labelling parts A to E.

(5 marks)



(c) An element **X** undergoes complete combustion according to the following equation. The enthalpy change,  $\Delta H$ , and activation energy, *Ea*, for this reaction are -520 kJ mol<sup>-1</sup> and +630 kJ mol<sup>-1</sup> respectively. Deduce whether this reaction is exothermic or endothermic.

 $X + O_2 \rightarrow XO_2$ 

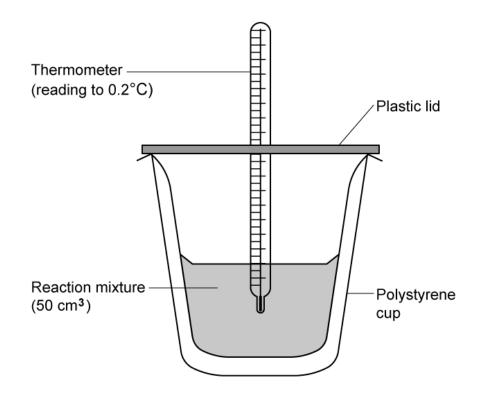
(1 mark)

(d) Define the term average bond enthalpy.

(2 marks)



**6 (a)** The equipment set up below is used to measure the enthalpy change for a reaction.



Suggest why a polystyrene cup is used for this experiment.

#### (1 mark)

(b) A student added 50.00 cm<sup>3</sup> of 1.50 mol dm<sup>-3</sup> copper sulfate solution, CuSO<sub>4</sub> (aq), to the polystyrene cup. They recorded the temperature every minute for 3 minutes. On the fourth minute, 6.00 g of powdered zinc was added. They then recorded the temperature of the reaction mixture every minute for a further 7 minutes. The maximum temperature change was estimated to be 29.0 °C.

Use section 7 of the data booklet to answer the following questions.

i)	Determine the amount, in moles, of copper sulfate used in the reaction.	
		[1]
ii)	Determine the amount, in moles, of powdered zinc used in the reaction.	
		[1]
iii)	Determine the limiting reagent in the reaction.	
		[1]



# (3 marks)

- (c) Use the information in part b) and sections 1 and 2 in the data booklet to determine the following.
  - i) The energy change, in J, for the reaction.
  - ii) The enthalpy change, in kJ mol<sup>-1</sup>, for the reaction between copper sulfate and zinc.

[2]

[1]

(3 marks)

# **Medium Questions**

- **1 (a)** The reaction between solid ammonium nitrate and water is one which is often conducted in school laboratories.
  - i) Describe how the heat energy transferred (*q*) for the reaction between solid ammonium nitrate and water could be conducted in a school laboratory. Give the names of the apparatus that is needed and state the measurements that would be taken to find the enthalpy change of reaction.

[3]

ii) Discuss one major source of error in the experiment and suggest how that error would impact on the calculation of the enthalpy change (*q*).

[2]

(5 marks)

(b) State the difference between *accuracy* and *precision* in experimental results.

# (1 mark)

(c) Write an equation for the reaction that occurs when ammonium nitrate is added to water.

### (1 mark)

(d) A student dissolves 3.5 g of ammonium nitrate in water and determines q to be 1828 J. Determine the enthalpy change for this reaction in kJ mol<sup>-1</sup>.

(2 marks)



**2 (a)** Methanol is an important industrial alcohol which is mostly used to create fuel, solvents, and antifreeze. A colorless liquid, it is volatile, flammable, and unlike ethanol, poisonous for human consumption.


The equation to show the enthalpy of combustion of methanol is:

$$CH_3OH(I) + 1\frac{1}{2}O_2(g) \rightarrow CO_2(g) + 2H_2O(g)$$

Use the equation and the information in **Table 1** below, to determine the theoretical enthalpy of combustion of methanol.

Bond	C-0	O-H	C-H	0=0	C=0
Mean bond enthalpy (kJmol <sup>-1</sup> )	358	463	414	498	804

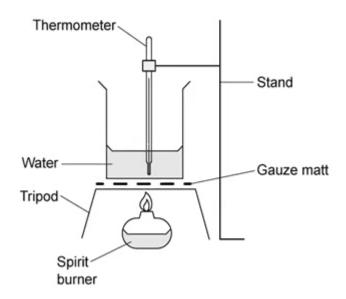
Table 1



**(b)** The enthalpy of combustion of an alcohol can be determined in a school laboratory using the following apparatus.

Figure 1





In an experiment, a spirit burner containing methanol was weighed and used to heat water in a beaker as shown above. The following results were obtained:

Starting mass of spirit burner and methanol / g	80.56
Final mass of spirit burner and methanol / g	80.03
Mass of water in the beaker / g	100.00
Initial water temperature / °C	21.5
Final water temperature / <sup>o</sup> C	32.1

- i) Calculate the amount of methanol combusted in moles.
- ii) Calculate the heat energy transferred to the water, q, in kJ. Take the specific heat capacity of water as 4.18 J g<sup>-1</sup> K<sup>-1</sup>.
  - [1]

[2]

iii) Find the enthalpy of combustion of methanol in kJ mol<sup>-1</sup>.

[1]



#### (4 marks)

(c) Suggest one improvement that could be made to the apparatus in part (b) that would give a more accurate result.

#### (1 mark)

- (d) The accepted data book value for the enthalpy of combustion of methanol is -726 kJ mol<sup>-1</sup>.
  - i) Suggest why the data value is different from the values calculated in part (a).
  - ii) Suggest why the data value is different from the values calculated in part (b).

[1]

[2]

(3 marks)

**3 (a)** A teacher instructs a class to complete a calorimetry practical, to calculate the enthalpy change that occurs when hydrochloric acid and sodium hydroxide react together.

Each student was given roughly 60 cm<sup>3</sup> of 0.35 mol dm<sup>-3</sup> hydrochloric acid, roughly 60 cm<sup>3</sup> of 0.35 mol dm<sup>-3</sup> sodium hydroxide, a polystyrene cup and access to all standard laboratory equipment.

Draw a diagram to demonstrate the practical set up that the students would need to use to determine the enthalpy change during this neutralisation reaction, and state the key measurements that the students would have to make.

(3 marks)

(b) The students then completed the practical from part (a), using their own method and measurements that they had chosen.

One student found that when they reacted 35.0 cm<sup>3</sup> of the hydrochloric acid with 35.0 cm<sup>3</sup> of the sodium hydroxide, the temperature rose from 19.6 °C to 22.3 °C.

Determine the enthalpy change,  $\Delta H$ , for this reaction in kJ mol<sup>-1</sup>. Assume that both solutions have a density of 1.00 g cm<sup>-3</sup> and a specific heat capacity of 4.18 J g<sup>-1</sup> K<sup>-1</sup>.

(5 marks)

(c) State how the students' practical could be improved to allow the students to calculate a more accurate value which is closer to the correct value given in data books.



(d) Explain why the value that you have calculated for the students' practical in part (b), might be different from the correct value given in a data book.



**4 (a)** A group of students carried out a calorimetry experiment to determine the enthalpy change for the decomposition of hydrogen peroxide using manganese dioxide as a catalyst.

Each group added 1 g of manganese dioxide to 50.00 cm<sup>3</sup> of 2.00 mol dm<sup>-3</sup> of hydrogen peroxide.

They recorded their data and drew a graph shown in **Figure 1**.

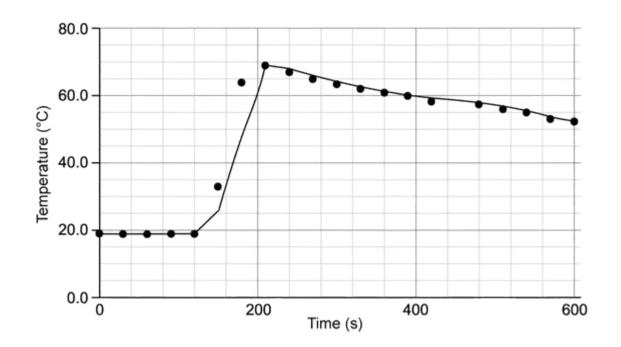


Figure 1

Use the graph to determine the temperature in the experiment.

# (1 mark)

(b) Using your answer to part (a) determine the enthalpy change,  $\Delta H$ , for this reaction in kJ mol<sup>-1</sup>.

Assume the solution has a density of 1.00 g cm  $^{-3}$  and a specific heat capacity of 4.18 J g  $^{-1}$  K  $^{-1}$  .

(4 marks)

(c) Draw the Lewis structure for hydrogen peroxide.



5 (a)	Define the te	rm standard	enthalpy of	neutralisation	$, \Delta H^{\Theta}_{neut}$
-------	---------------	-------------	-------------	----------------	------------------------------

	(3 marks)
(b)	A student carried out a neutralisation reaction and recorded the temperature change.25.00 cm <sup>3</sup> of 1.0 mol dm <sup>-3</sup> nitric acid, HNO <sub>3</sub> (aq) was neutralised by 50.00 cm <sup>3</sup> of 1.0 mol dm <sup>-3</sup> of potassium hydroxide, KOH (aq).
	The initial temperature of the potassium hydroxide was 20.5 °C and the reaction reached a maximum temperature of 24.5 °C.
	Determine the enthalpy of neutralisation, $\Delta H^{\Theta}_{neut}$ , assuming the solutions has a density of 1.00 g cm <sup>-3</sup> and a specific heat capacity of 4.18 J g <sup>-1</sup> K <sup>-1</sup> . Give your answer in kJ mol <sup>-1</sup> to <b>three</b> significant figures.
	(4 marks)

(c) Write an equation to demonstrate how nitric acid can behave as a Brønsted-Lowry acid when it reacts with water.

# (1 mark)

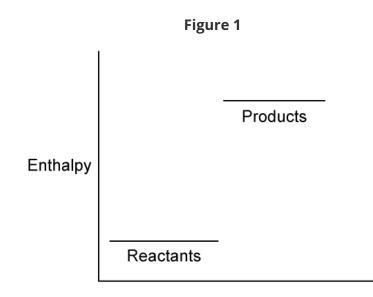
(d) The accepted theoretical value from the literature of this enthalpy change is -57 kJ mol<sup>-1</sup>. Calculate the percentage error to **two** significant figures.



**6 (a)** Explain what is meant by the *standard enthalpy change of reaction*.

### (1 mark)

(b) An enthalpy level diagram for the reaction between solid ammonium nitrate and water is shown below.



- i) Give the sign of  $\Delta H$  for the reaction and state whether the reaction is endothermic or exothermic.
- ii) State the relative strength of the chemical bonds in the products and in the reactants.

[1]

[2]

(3 marks)

(c) The enthalpy of combustion for propanol is,  $\Delta H_c^{\Theta}$ , is -2021 kJ mol<sup>-1</sup>. Draw a labelled energy level diagram for this reaction.

(3 marks)



**7 (a)** Alkanes can be used as fuels in internal combustion engines. When sufficient oxygen is present, they undergo complete combustion reactions.

Write an equation for the enthalpy of combustion of butane.

### (1 mark)

**(b)** Define the term *standard enthalpy of combustion*,  $\Delta H^{\Theta}_{c}$ .

#### (3 marks)

(c) Table 1 below contains bond enthalpy data for the reaction shown in part (a).

#### Table 1

	C-C	C-H	0=0	C=0	O-H
Mean bond enthalpy (kJ mol <sup>-1</sup> )	346	414	498	804	463

Using the data in **Table 1** and the equation in part (a), calculate the enthalpy change of combustion of butane.

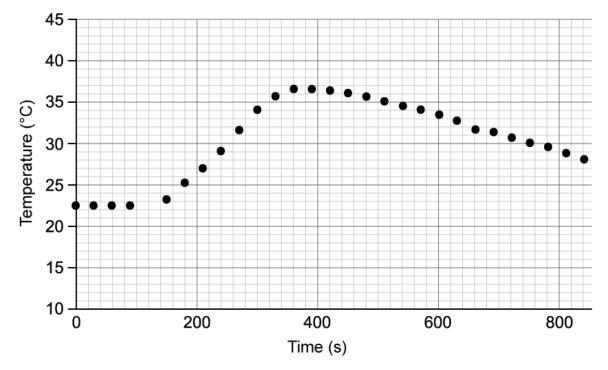
(3 marks)

(d) In the absence of sufficient oxygen, butane will undergo incomplete combustion.

Write an equation for the incomplete combustion of butane.




8 (a) A student measured the energy change when 1.35 g of zinc was added to 50 cm<sup>3</sup> of 0.5 mol dm<sup>-3</sup> copper sulfate, CuSO<sub>4</sub> (aq), solution. The initial temperature of 21 °C was recorded before the addition of the zinc and a temperature reading was taken every 30 seconds.



Use the graph to determine the overall temperature change for the reaction

(1 mark)

(b) Calculate the enthalpy change for the reaction in kJ mol<sup>-1</sup>.



(c) Calculate the percentage error between your value for the enthalpy change of reaction and the literature value of -217 kJ mol<sup>-1</sup>. Give your answer to two significant figures.



(d) Explain why your calculated value for the enthalpy change of reaction is different from the literature value of -271 kJ mol<sup>-1</sup>.

(3 marks)



# **Hard Questions**

- **1 (a)** When anhydrous copper(II) sulfate is left in the atmosphere it will slowly turn to a blue pentahydrate solid. It is possible to measure the heat changes directly when both anhydrous and pentahydrated copper(II) sulfate are **separately** dissolved in water.
  - i) Write an equation for the reaction of anhydrous copper(II) sulfate with water to form pentahydrated copper(II) sulfate.

[1]

ii) Construct an energy cycle which can be used to determine the enthalpy change indirectly.

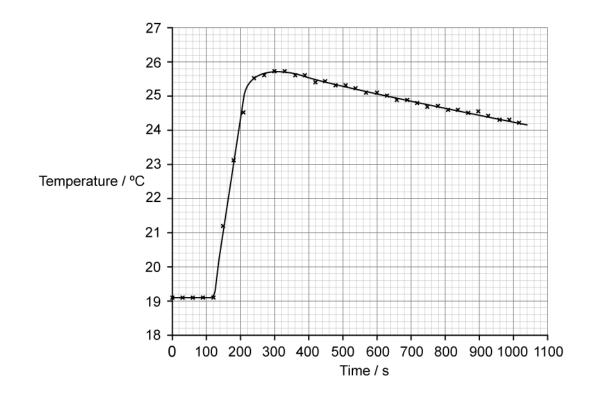
[2]

(3 marks)

**(b)** To determine the enthalpy change a student placed 50 cm<sup>3</sup> of water in a polystyrene cup and used a data logger to measure the temperature.

After two minutes she dissolved 6.30 g of anhydrous copper(II) sulfate in the water and continued to record the temperature while continuously stirring. She obtained the following results.





- i) Using section 6 in the data booklet, determine the amount, in moles, of copper(II) sulfate.
  - [1]
- ii) Determine the temperature change, in °C, for the reaction assuming no heat had been lost to the surroundings.
- iii) Using sections 1 and 2 in the data booklet, determine the heat change, in kJ mol<sup>-1</sup>, for the reaction.

[2]

[1]

(4 marks)



- (c) The student repeated the experiment using 7.83 g of pentahydrated copper(II) sulfate and observed the temperature decreased by 2.5 °C. The student used the same volume of water.
  - i) Use section 6 of the data booklet to determine the amount, in moles, of pentahydrated copper(II) sulfate.
  - ii) Use sections 1 and 2 in the data booklet to determine the heat change, in kJ mol<sup>-1</sup>. [2]

(3 marks)

[1]

(d) Use your answers to parts a), b) and c) to determine the energy change for dissolving copper(II) sulfate.

(2 marks)



**2 (a)** A student investigated the temperature change for the neutralisation of malonic acid, HOOCCH<sub>2</sub>COOH, and sodium hydroxide solution.

25.0 cm<sup>3</sup> of 0.400 mol dm<sup>-3</sup> of malonic acid was added to a beaker and the temperature was recorded every minute for three minutes using a thermometer with an uncertainty of  $\pm 0.1^{\circ}$  C. On the fourth minute, the student added 50.0 cm<sup>3</sup> of 0.500 mol dm<sup>-3</sup> sodium hydroxide solution.

Finally, she recorded the temperature every minute for eight minutes.

Determine the percentage uncertainty in the student's 2.9 °C temperature rise.

	(2 marks)
(b)	Another student completed the same investigation and recorded a maximum temperature of 23.5 °C. The student calculated the heat energy, $q$ , for the reaction to be 8.923 x 10 <sup>-1</sup> kJ.

Use sections 1 and 2 in the data booklet and the information in part a) to estimate the initial temperature for this student's investigation.

(3 marks)

(c) State the balanced symbol equation for the neutralisation of malonic acid with sodium hydroxide solution.



(d) The student determined that the enthalpy change of neutralisation,  $\Delta H_{neut}$ , was -35.7 kJ mol<sup>-1</sup>. Deduce if the student is correct and justify your answer.

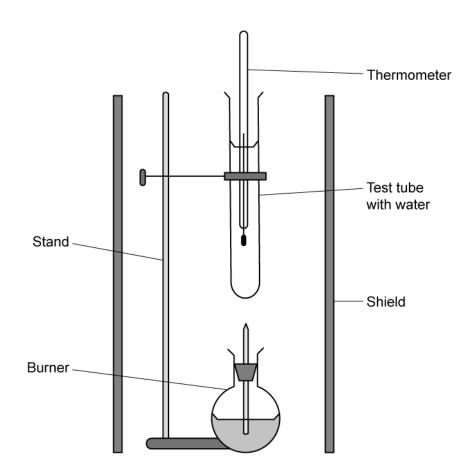


(4 marks)



**3 (a)** Ethanol is made in large quantities via the hydration of ethene in the presence of a concentrated phosphoric acid catalyst or via the fermentation of glucose. Ethanol is widely used as a fuel.

The enthalpy of combustion of ethanol can also be determined experimentally in a school laboratory. A burner containing ethanol was weighed and used to heat water in a test tube as illustrated below.



The following data was obtained from the combustion of ethanol.

Initial mass of burner and ethanol / g	76.137
Final mass of burner and ethanol / g	75.614
Volume of water in test tube / g	20.000
Initial temperature of water / °C	19.2
Final temperature of water / °C	24.3



- i) State the equation for the combustion of ethanol.
- ii) Using the information from Table 12 of the Data booklet, determine the theoretical enthalpy of combustion of ethanol.

[3]

[2]

#### (5 marks)

(b) Use the information in part a) and sections 1, 2 and 6 in the data booklet to determine.

i)	The amount, in moles, of ethanol burned.	
		[1]
ii)	The heat absorbed, in kJ, by the water.	
		[3]
iii)	The enthalpy change, in kJ mol <sup>-1</sup> , for the combustion of 1 mole of ethanol.	

[2]



(c) Compare the data book value in section 14 with your answer to part b) and suggest why these values differ.



**4 (a)** The enthalpy change of solution for lithium chloride can be measured using calorimetry.

1.20 g of lithium chloride is dissolved in 20.0 cm<sup>3</sup> of water at 19.5 °C.

Use section 6 in the data booklet to determine the amount, in moles, of the lithium chloride dissolved.

#### (1 mark)

(b) Use your answer to part a) and section 19 in the data booklet to determine the energy released, in J, when 1.20 g of lithium chloride is dissolved in 20.0 cm<sup>3</sup> of water.

(1 mark)

(c) Use your answer to part b) and sections 1 and 2 in the data booklet, determine the change in temperature, in °C, when the lithium chloride is dissolved.

(2 marks)

(d) Use your answer to part c) determine the maximum temperature, in °C, of the solution that was reached during the reaction.

