

3.6 Matrix Transformations

Contents

- ★ 3.6.1 Matrix Transformations
- ✤ 3.6.2 Determinant of a Transformation Matrix



3.6.1 Matrix Transformations

Transformation by a Matrix

What is a transformation matrix?

- A transformation matrix is used to determine the coordinates of an **image** from the **transformation** of an **object**
 - Commonly used transformation matrices include
 - reflections, rotations, enlargements and stretches
- (In 2D) a multiplication by any 2×2 matrix could be considered a transformation (in the 2D plane)
- An individual point in the plane can be represented as a position vector,
 - Several points, that create a shape say, can be written as a position matrix

$$\begin{pmatrix} x_1 & x_2 & x_3 & \dots \\ y_1 & y_2 & y_3 & \dots \end{pmatrix}$$

• A matrix transformation will be of the form $\begin{pmatrix} a & b \\ c & d \end{pmatrix} \begin{pmatrix} x \\ y \end{pmatrix} + \begin{pmatrix} e \\ f \end{pmatrix}$

• where
$$\begin{pmatrix} X \\ y \end{pmatrix}$$
 represents any point in the 2D plane
• $\begin{pmatrix} a & b \\ c & d \end{pmatrix}$ and $\begin{pmatrix} e \\ f \end{pmatrix}$ are given matrices

How do I find the coordinates of an image under a transformation?

• The coordinates (x', y') - the image of the point (x, y) under the transformation with matrices $\begin{pmatrix} a & b \\ c & d \end{pmatrix}$

and
$$\begin{pmatrix} e \\ f \end{pmatrix}$$
 - are given by

$$\begin{pmatrix} x' \\ y' \end{pmatrix} = \begin{pmatrix} a & b \\ c & d \end{pmatrix} \begin{pmatrix} x \\ y \end{pmatrix} + \begin{pmatrix} e \\ f \end{pmatrix}$$

Similarly, for a position matrix

$$\begin{pmatrix} x'_{1} & x'_{2} & x'_{3} & \dots \\ y'_{1} & y'_{2} & y'_{3} & \dots \end{pmatrix} = \begin{pmatrix} a & b \\ c & d \end{pmatrix} \begin{pmatrix} x_{1} & x_{2} & x_{3} & \dots \\ x_{1} & x_{2} & x_{3} & \dots \end{pmatrix} + \begin{pmatrix} e & e & e & \dots \\ f & f & f & \dots \end{pmatrix}$$

Page 2 of 15



SaveMyExams

- If you use this method then remember to add e and f to each column
- A GDC can be used for matrix multiplication
 - If matrices involved are small, it may be as quick to do this manually

STEP 1

Determine the transformation matrix (T) and the position matrix (P) The transformation matrix, if uncommon, will be given in the question The position matrix is determined from the coordinates involved, it is best to have the coordinates in order, to avoid confusion

STEP 2

Set up and perform the matrix multiplication and addition required to determine the image position matrix. P'

P' = TP

STEP 3

Determine the coordinates of the image from the image position matrix, P'

How do I find the coordinates of the original point given the image under a transformation?

- To 'reverse' a transformation we would need the inverse transformation matrix
 - i.e. T⁻¹

• For a 2×2 matrix
$$\begin{pmatrix} a & b \\ c & d \end{pmatrix}$$
 the inverse is given by $\frac{1}{\det T} \begin{pmatrix} d & -b \\ -c & a \end{pmatrix}$

• where
$$\det T = ad - bc$$

- A GDC can be used to work out inverse matrices

You would rearrange
$$\begin{pmatrix} x' \\ y' \end{pmatrix} = \begin{pmatrix} a & b \\ c & d \end{pmatrix} \begin{pmatrix} x \\ y \end{pmatrix} + \begin{pmatrix} e \\ f \end{pmatrix}$$

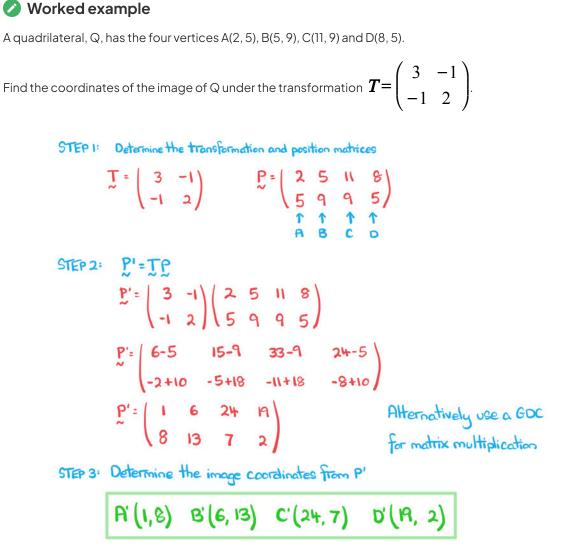
$$\frac{1}{\det T} \begin{pmatrix} d & -b \\ -c & a \end{pmatrix} \begin{bmatrix} x' \\ y' \end{pmatrix} - \begin{pmatrix} e \\ f \end{bmatrix} = \begin{pmatrix} x \\ y \end{pmatrix}$$

🖸 Examiner Tip

• The formula for the determinant and inverse of a 2x2 matrix can be found in the **Topic 1: Number** and Algebra section of the formula booklet



Page 3 of 15





Page 4 of 15

Matrices of Geometric Transformations

What is meant by a geometric transformation?

- The following transformations can be represented (in 2D) using **multiplication** of a **2×2** matrix
 - rotations (about the origin)
 - reflections
 - enlargements
 - (horizontal) stretches parallel to the x-axis
 - (vertical) stretches parallel to the y-axis
- The following transformations can be represented (in 2D) using **addition** of a **2×1** matrix
 - translations

What are the matrices for geometric transformations?

- All of the following transformation matrices are given in the **formula booklet**
- Rotation
 - Anticlockwise (or counter-clockwise) through angle θ about the origin
 - $\left(\begin{array}{c}\cos\theta & -\sin\theta\\\sin\theta & \cos\theta\end{array}\right)$
 - Clockwise through angle θ about the origin

$$\left(\begin{array}{c}\cos\theta & \sin\theta\\-\sin\theta & \cos\theta\end{array}\right)$$

- In both cases
 - θ > 0
 - θ may be measured in degrees or radians
- Reflection
 - In the line $y = (\tan \theta)x$

 $\left(\begin{array}{c} \cos 2\theta & \sin 2\theta \\ \sin 2\theta & -\cos 2\theta \end{array}\right)$

- θ may be measured in degrees or radians
- for a reflection in the x-axis, $\theta = 0^{\circ}$ (0 radians)
- for a reflection in the y-axis, $\theta = 90^{\circ} (\pi/2 \text{ radians})$
- Enlargement
 - Scale factor k, centre of enlargement at the origin (0, 0)

$$\bullet \begin{pmatrix} k & 0 \\ 0 & k \end{pmatrix}$$

- Horizontal stretch (or stretch parallel to the x-axis)
 - Scale factor k



SaveMyExams

$$\begin{pmatrix} k & 0 \\ 0 & 1 \end{pmatrix}$$

- Vertical stretch (or stretch parallel to the y-axis)
 - Scale factor k

$$\left(\begin{array}{c}1&0\\0&k\end{array}\right)$$

- Translation (vector)
 - p units in the (positive) x-direction
 - q units in the (positive) y direction



• This is not given in the formula booklet

How do I solve problems involving geometric transformations?

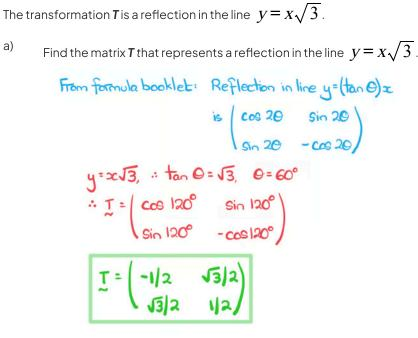
- The matrix equations involved in problems will be of the form
 - P'=AP or
 - **P'=AP+b** where **b** is a translation vector
 - (sometimes called an **affine** transformation)
 - where
 - **P** is the position vector of the object coordinates
 - P' is the position vector of the image coordinates
 - **A** is the transformation matrix
 - **b** is a translation vector
- Problems may ask you to
 - find the coordinates of point(s) on the image
 - find the coordinates of point(s) on the object using an inverse matrix (A⁻¹)
 - deduce/identify a matrix corresponding to one of the common geometric transformations
 E.g. Find the matrix of a rotation of 45° clockwise about the origin

😧 Examiner Tip

 The formulae for the all of the transformation matrices can be found in the Topic 3: Geometry and Trigonometry section of the formula booklet



Page 6 of 15



Worked example

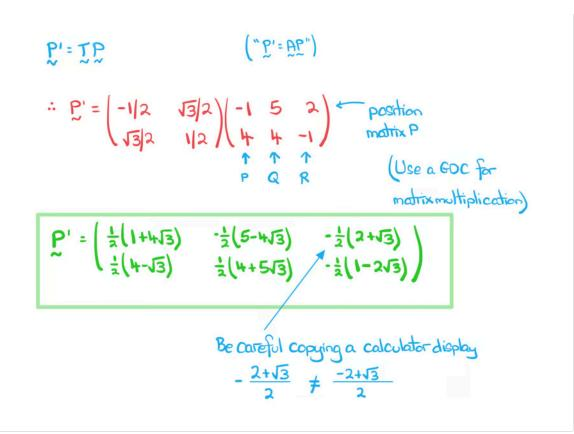
a)

Triangle PQR has coordinates P(-1, 4), Q(5, 4) and R(2, -1).

b) Find the position matrix, P', representing the coordinates of the images of points P, Q and R under the transformation T.



Your notes



Matrices of Composite Transformations

The order in which transformations occur can lead to different results – for example a reflection in the x-axis followed by clockwise rotation of 90° is different to rotation first, followed by the reflection.

Therefore, when one transformation is followed by another order is critical.

What is a composite transformation?

- A composite function is the result of applying more than one function to a point or set of points
 - e.g. a **rotation**, followed by an **enlargement**
- It is possible to find a single composite function matrix that does the same job as applying the individual transformation matrices

How do I find a single matrix representing a composite transformation?

- Multiplication of the transformation matrices
- However, the order in which the matrices is important
 - If the transformation represented by matrix M is applied first, and is then followed by another transformation represented by matrix N
 - the composite matrix is **NM**
 - e. **P' = NMP**

(NM is not necessarily equal to MN)

- The matrices are **applied** right to left
- The composite function matrix is **calculated** left to right
- Another way to remember this is, starting from P, always pre-multiply by a transformation matrix
 - This is the same as applying **composite functions** to a value
 - The function (or matrix) furthest to the right is applied first

How do I apply the same transformation matrix more than once?

- If a transformation, represented by the matrix T, is applied twice we would write the composite transformation matrix as T²
 - $T^2 = TT$
- This would be the case for any number of repeated applications
 - T⁵ would be the matrix for five applications of a transformation
- A GDC can quickly calculate **T²**, **T⁵**, etc
- Problems may involve considering patterns and sequences formed by repeated applications of a transformation
 - The coordinates of point(s) follow a particular pattern
 - (20, 16) (10, 8) (5, 4) (2.5, 2) ...
 - The area of a shape increases/decreases by a constant factor with each application

e.g. if one transformation doubles the area then three applications will increase the (original) area eight times (2^3)

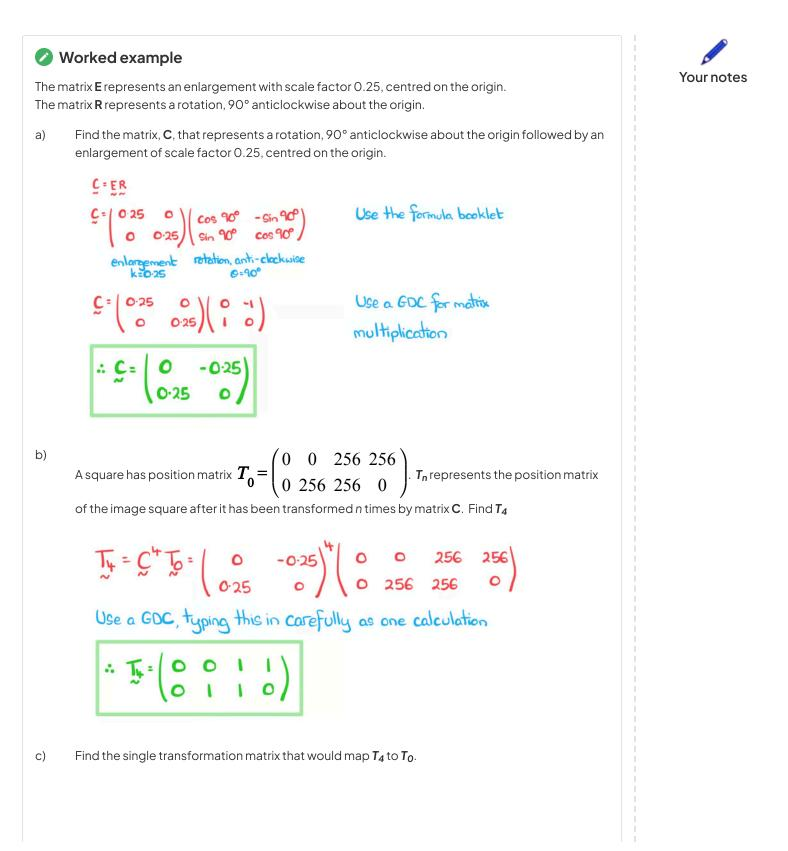
Page 9 of 15



Examiner Tip

- When performing multiple transformations on a set of points, make sure you put your transformation matrices in the correct order, you can check this in an exam but sketching a diagram and checking that the transformed point ends up where it should
- You may be asked to show your workings but you can still check that you have performed you matrix multiplication correctly by putting it through your GDC





Ty to To Would be the inverse of C^{+} . (Note that $[C^{+}]'$ does not mean C^{-+}) Use a GOC to find $[C^{+}]'$ in one calculation



Your notes

Page 12 of 15

3.6.2 Determinant of a Transformation Matrix

Determinant of a Transformation Matrix

What is a determinant?

• For the 2×2 matrix $\mathbf{A} = \begin{pmatrix} a & b \\ c & d \end{pmatrix}$

• the determinant is $\det \mathbf{A} = ad - bc$

What does the determinant of a transformation matrix (A) represent?

- The absolute value of the determinant of a transformation matrix is the area scale factor
 - Area scale factor = |det **A**|
- The area of the **image** will be **product** of the **area** of the **object** and $|\det A|$
 - Area of image = |det **A**| × Area of object
- Note the area will reduce if $|\det A| < 1$
- If the determinant is **negative** then the **orientation** of the shape will be **reversed**
 - For example: the shape has been reflected

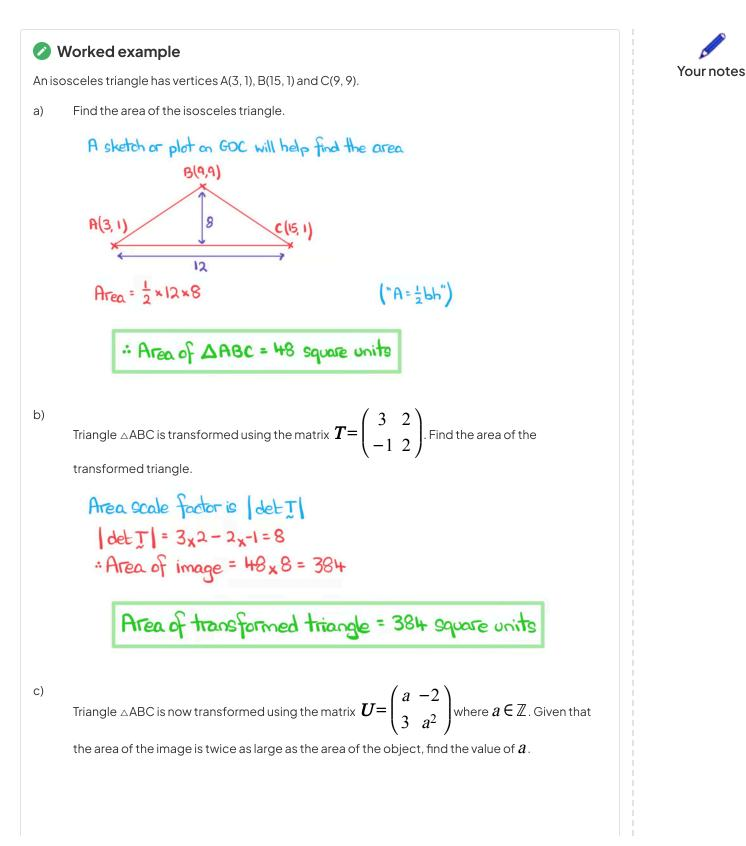
How do I solve problems involving the determinant of a transformation matrix?

- Problems may involve comparing areas of **objects** and **images**
 - This could be as a percentage, proportion, etc
- Missing value(s) from the transformation matrix (and elsewhere) can be deduced if the determinant of the transformation matrix is known
- Remember to use the **absolute value** of the determinant
 - This can lead to multiple answers to equations
 - Use your GDC to solve these

😧 Examiner Tip

• Remember that the formula for finding the determinant of a matrix is given in the formula booklet!







det
$$\bigcup = a_{x}a^{2} - 2_{x}3 = a^{3} + 6$$

 $\therefore |a^{3}+6|=2$
For $a^{3}+6=2$, $a^{3}=-4$, $a \notin \mathbb{Z}^{-}$, reject
For $a^{3}+6=-2$, $a^{3}=-8$, $a=-2$, $a \in \mathbb{Z}^{-}$
 $\therefore a=-2$