



3.5 Demand Management: Monetary Policy

Contents

- ★ 3.5.1 An Overview of Monetary Policy
- ★ 3.5.2 The Effectiveness Of Monetary Policy

3.5.1 An Overview of Monetary Policy

Introduction to Demand-side Policies

- Demand-side policies aim to shift aggregate demand (AD) in an economy
- There are two categories of demand-side policies
 - Fiscal policy and monetary policy
- Fiscal policy involves the use of government spending and taxation to influence AD
 - The government is responsible for setting fiscal policy
 - Governments usually present their fiscal policies to the country each year when they deliver the Government budget
- Monetary policy involves adjusting interest rates and the money supply so as to influence AD
 - Central Banks are usually responsible for setting monetary policy
 - Central Bank committees usually meet 4-8 times a year to set policy

The Goals of Monetary Policy

- Monetary policy is used to help the government achieve their macroeconomic objectives
- Specifically, the use of monetary policy aims to achieve
 - A low and stable rate of inflation
 - Low unemployment
 - Reduce **business cycle** fluctuations
 - Promote a stable economic environment for long-term growth
 - To control the level of exports and imports (net external balance)
- When a policy decision is made, it creates a ripple effect through the economy impacting the macroeconomic objectives of the government

Real Versus Nominal Interest Rates

- In economics, the use of the word nominal refers to the fact that the metric has not been adjusted for inflation
- The nominal interest rate is the headline rate presented by commercial banks

Page 2 of 15



- There has been **no adjustment** to the interest rate based on **the rate of inflation**
- The **real interest rate** is the nominal interest rate minus the rate of inflation
 - For example, if the **nominal interest rate** for saving money at a commercial bank is 3% and **inflation** is 2% then the real interest rate is 1%
 - The value of the savings is effectively increasing by only 1%
- The real interest rate can also be calculated using consumer price index (CPI) data



Worked Example

Using the data, calculate the real interest rate in 2021 [3 marks]

Year	СРІ	Nominal Interest rate
2020	103.2	-
2021	105.9	4%

Answer:

Step 1: Calculate the inflation rate by calculating the % difference between the CPI for 2021 and 2020

Inflation rate = $\frac{\text{New CPI} - \text{Old CPI}}{\text{Old CPI}} \times 100$

Inflation rate =
$$\frac{105.9 - 103.2}{103.2} \times 100$$

Inflation Rate = 2.62%

Step 2: Calculate the real interest rate

Real interest rate = nominal interest rate - inflation rate

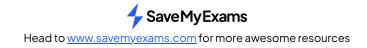
= 4% - 2.62%

=1.38%

(3 marks for a correct answer or 1 mark for any correct working)



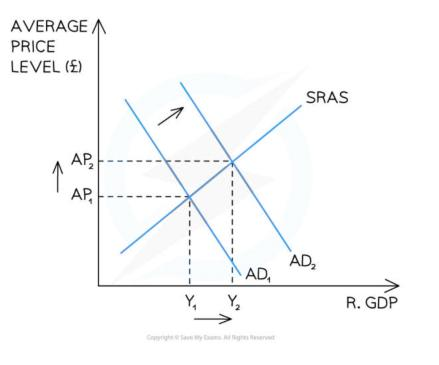
Page 3 of 15



Expansionary & Contractionary Monetary Policy

Expansionary Monetary Policy

- Monetary policy can be expansionary in order to generate further economic growth (also referred to as loose monetary policy)
 - Expansionary policies include reducing interest rates, increasing QE, or **depreciating** the exchange rate
- To understand the **effects of monetary policy** on an economy, it is useful to know how aggregate demand **(AD)** is calculated
 - AD= household consumption (C) + firms investment (I) + government spending (G) + exports (X) imports (M)
 - AD = C + I + G + (X M)
- From this, it is logical that changes to monetary policy can influence any of these components and often several of them at once
- Expansionary monetary policy aims to shift aggregate demand (AD) to the right





Page 4 of 15

SaveMyExams

Diagram Analysis

- The economy is initially in macroeconomic equilibrium AP1Y1
- The Central Bank is wanting to **boost economic growth** and lowers interest rates
- Lower interest rates cause investment and consumption to increase which are components of AD
- Aggregate demand increases from $AD_1 \rightarrow AD_2$
- The economy reaches a new equilibrium at AP₂Y₂ a higher average price level and a greater level of national output

An Example of how Expansionary Monetary Policy Impacts on the Goals

The US/	A Federal Reserve Bank commits to an extra \$60bn a month of QE
Effect on the economy	 Commercial banks receive cash for their bonds → liquidity in the market increases → commercial banks lower lending rates → consumers and firms borrow more → consumption and investment increase → AD increases
Impact on macroeconomic aims	Economic growth increases
	 Inflation rises
	 Unemployment may fall as output is increasing and more workers are required
	 Net external demand worsens (with higher price levels exports may decrease and with rising incomes, imports may increase)

Contractionary Monetary Policy

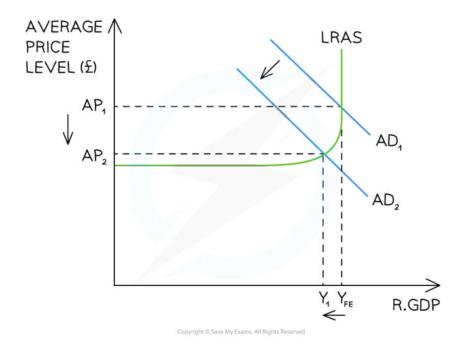
- Monetary policy can be contractionary in order to slow down economic growth or reduce inflation (also referred to as tight monetary policy)
 - Contractionary policies include increasing interest rates, decreasing/stopping QE, or appreciating the exchange rate
- Contractionary monetary policy aims to shift aggregate demand to the left

Page 5 of 15



Head to <u>www.savemyexams.com</u> for more awesome resources

Your notes



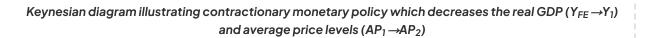


Diagram Analysis

- The economy is initially in macroeconomic equilibrium AP1YFE
- The Central Bank is wanting to lower inflation towards its target of 2% and increases interest rates
- Higher interest rates cause investment and consumption to decrease
- Aggregate demand decreases from $AD_1 \rightarrow AD_2$
- The economy reaches a new equilibrium at AP₂Y₁- a lower average price level and a smaller level of national output

The Central Bank increases interest rates	
Effect on the economy	 Existing loan repayments for households become more expensive → discretionary income reduces → consumption decreases → total demand falls

An Example of how Contractionary Monetary Policy Impacts on the Goals

Page 6 of 15

🗲 Save My Exams Head to www.savemyexams.com for more awesome resources

Your notes

	 Firms are less likely to borrow → less investment in capital takes place → AD falls 	
	 Hot money flows increase → the exchange rate appreciates → exports more expensive and imports cheaper → net exports reduce → AD decreases 	
Impact on macroeconomic aims	 Economic growth slows down Inflation eases 	
	 Unemployment may increase as output is falling and fewer workers are required 	
	 Net external demand is likely to worsen as both exports and imports reduce (exports more expensive due to higher exchange rate and imports cheaper - but households have less income for imports) 	



Examiner Tips and Tricks


When analysing monetary policy, it is worth noting that monetary policy (4-8 x per year) can be adjusted more quickly than fiscal policy (usually once per year). However, the impact of fiscal policy is more predictable than the impact of monetary policy. For example, households may not borrow more money if their confidence in the economy is low - irrespective of how low interest rates go.



3.5.2 The Effectiveness Of Monetary Policy



• The process of money creation by commercial banks, also known as **fractional reserve banking**, involves a cycle of **lending and deposit creation**



banking system

The Money Creation Process (Fractional Banking)

1. Initial Deposit

• A customer deposits \$100 into a commercial bank

2. Reserve Requirement

- Banks are required by the Central Bank to hold a certain percentage of their deposits as reserves so as to meet the demands of customers who want a portion of their money back
- In this example the reserve requirement is 20%, so \$20 must be retained

3. Lending and Loan Creation

Banks keeps a fraction of the deposit (20%) and lends out the remainder to borrowers

Page 8 of 15



4. Deposit Expansion

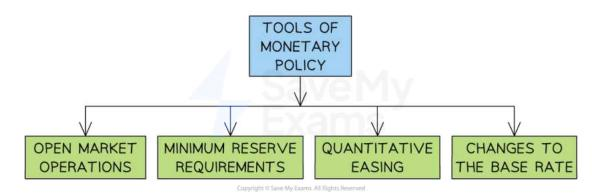
- The loaned amount is then received by the borrower, who deposit the funds into their own bank account
- These new deposits can be used by the other bank as the basis for creating further loans
- The cycle continues as banks retain a portion of the new deposits as reserves and lend out the rest, leading to further loan creation, deposit expansion, and potential new rounds of lending

5. Money Supply Expansion

- Through this process, new loans and subsequent deposit creation increase the overall money supply in the economy
- The original deposit has effectively multiplied into multiple deposits across the banking system

Tools of Monetary Policy: Open Market Operations

 There are four main tools available to the Central Bank which can be used to influence the supply of money in an economy



The four tools of monetary policy

Open Market Operations

- This refers to the buying and selling of government securities (e.g. bonds), by the Central Bank in the open market
- These transactions are typically conducted with commercial banks and other financial institutions such as insurance companies

Impact on the money supply

Page 9 of 15





- By buying the government bonds back from private owners, the Central Bank injects money into the system
- Conversely, selling government bonds withdraws money from free circulation as private institutions receive the bonds and the Central Bank receives the cash

Impact on interest rates

- When the Central Bank buys back government bonds, it increases commercial bank reserves, making it easier for banks to lend money
 - This increased lending capacity leads to more funds available in the market, potentially lowering interest rates
- When the **Central Bank sells government bonds**, it reduces commercial bank reserves, making it harder for banks to lend money
 - This decreased lending capacity can lead to higher interest rates

Tools of Monetary Policy: Minimum Reserve Requirements

- Minimum reserve requirements refer to the regulations set by the Central Bank that mandate the minimum percentage of customer deposits that commercial banks must hold as reserves
 - These reserves are typically in the form of cash or deposits held with the Central Bank
 - The Central Bank specifies the reserve ratio, which is the percentage of customer deposits that banks must hold as reserves
 - E.g. If the reserve ratio is set at 10%, **a bank with \$100 million** in customer deposits would be required to **hold \$10 million** as reserves
- The main objective of imposing minimum reserve requirements is to ensure the stability and soundness of the banking system
 - By mandating reserves, Central Banks aim to enhance the **liquidity** and solvency of banks
 - This provides a buffer against deposit withdrawals or unexpected financial shocks

Impact on Money Supply

 Adjusting minimum reserve requirements can be used as a tool to influence the lending capacity of banks and manage liquidity in the banking system

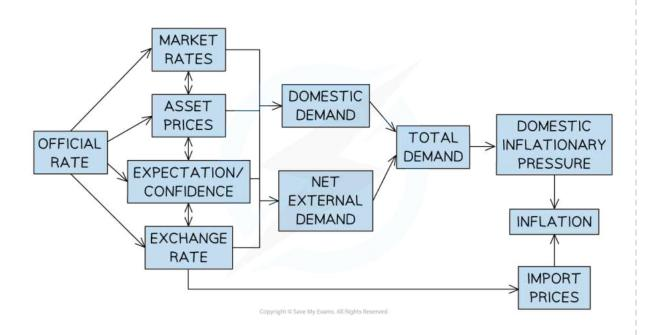
Page 10 of 15



- When banks are required to hold a higher reserve ratio, they have less money available to lend or invest and the money supply decreases
- When banks are allowed to decrease their reserve ratio, they have more money available to lend or invest and the money supply increases

Tools of Monetary Policy: Changes to the Base Rate

- The base rate is the interest rate at which the Central Bank lends money to commercial banks such as HSBC
 - This rate is then used as the benchmark for interest rates generally
 - The **base rate** is also known as the **official rate**



The transmission mechanisms caused by changes to the base rate

- Changes to the base rate have a ripple effect through an economy
- This ripple effect is referred to as a transmission mechanism
 - A transmission mechanism has an activator and several steps in a process resulting in a particular outcome

Key Terminology to Understand the Transmission Mechanisms Explained Below

Page 11 of 15





Official Rate	Market Rates	Asset Prices	Your notes
Exchange Rate	Net External Demand	Inflation	Tournotes

Example 1 - Expansionary Monetary Policy

 Official rate decreases by 0.25% → market rates decrease → loans are cheaper → consumers borrow more → consumption increases → AD increases → inflation increases

Example 2 – Expansionary Monetary Policy

 Official rate decreases by 0.25% → market rates decrease → mortgages are cheaper → property buyers borrow more → demand for houses increases → asset prices increase

Example 3 - Expansionary Monetary Policy

 Official rate decreases by 0.25% → market rates decrease → buyers borrow more → asset prices increase → households with assets feel wealthier → consumption increases → AD increases → inflation increases

Example 4 - Contractionary Monetary Policy

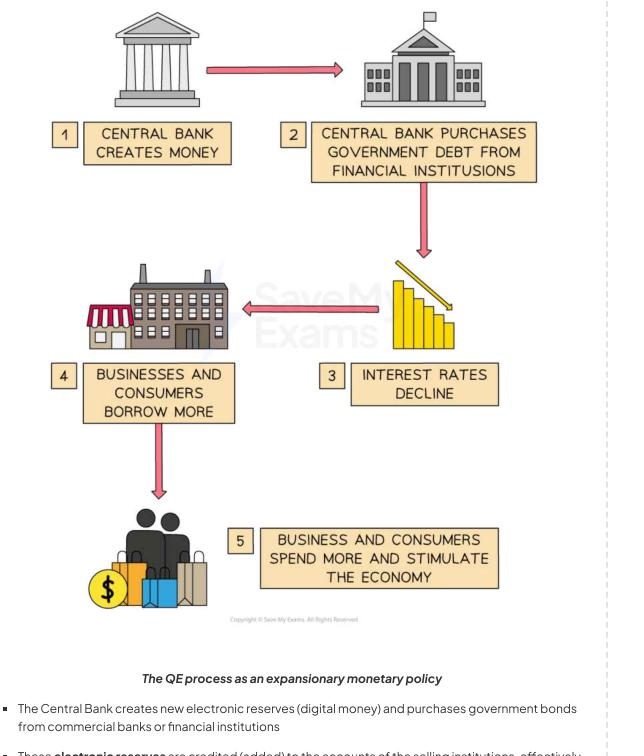
 Official rate increases by 0.25% → hot money flows increase → the exchange rate appreciates → exports more expensive and imports cheaper → net exports reduce → AD decreases → inflation decreases

Example 5 - Contractionary Monetary Policy

 Official rate increases by 0.25% → market rates increase → existing loan repayments now more expensive to repay → discretionary income falls → consumption decreases → AD decreases → inflation decreases

Tools of Monetary Policy: Quantitative Easing

 Quantitative easing (QE) is a monetary policy tool used by Central Banks to stimulate the economy when traditional monetary policy measures, such as interest rate cuts, have become less effective





• These **electronic reserves** are credited (added) to the accounts of the selling institutions, effectively injecting new money into the financial system

Page 13 of 15

Your notes

- These increased reserves can lead to a higher capacity for lending and money creation in the economy
- Interest rates decline due to the added availability of money
- Borrowing increases and AD is stimulated through investment and consumption
- QE is considered an unconventional monetary policy tool because it involves the central bank directly intervening in financial markets and expanding its balance sheet through large-scale asset purchases
 - It is typically employed when interest rates are already near zero and traditional policy measures are insufficient to address economic challenges
- The **primary objective** of QE is to increase the money supply, lower long-term interest rates, and encourage lending and investment to **stimulate economic activity**
 - It aims to address issues like low inflation, deflationary pressures, and stagnant economic growth

Quantitative Easing Transmission Mechanism

The Bank of England commits to buy £60bn of bonds a month → commercial banks receive cash for their bonds → liquidity in the market increases → commercial banks lower lending rates → consumers and firms borrow more → consumption and investment increase → AD increases → inflation increases

An Evaluation of Monetary Policy

Strengths of Monetary Policy

- Central Banks can operate **independently** from the Government (political process)
 - Central Banks can consider the long-term outlook
- Contractionary policy is often effective when there is an inflationary gap
 - Targets inflation and maintains stable prices
- The frequency of policy alterations (4–8 times per year) allows for constant adjustments to macroeconomic variables
 - Rate changes can **quickly be amended** or reversed if necessary

Weaknesses of Monetary Policy

- Conflicting goals e.g economic growth puts upward pressure on inflation
- Expansionary policy is less effective during a deflationary gap

Page 14 of 15

Head to <u>www.savemyexams.com</u> for more awesome resources

- The larger the output gap the less effective it can be
- Consumers may not respond to lower interest rates when confidence is low
- Expansionary policy leads to cheaper credit which can inflate asset prices (houses) in the long term
- The interest rate has limitations on **downward adjustment**
 - The closer it gets to zero the less effective changes are
- QE may help to solve current issues in the market, but the extra money supply may lead to rapid inflation once the market fundamentals have improved



Examiner Tips and Tricks

Quantitative easing may seem very similar to open market operations. The key difference is that for QE, the Central Bank creates new electronic credits. It effectively 'prints' new money to ease liquidity in the market. Traditional open market operations uses existing reserves

Your notes