

3.6 Trigonometric Equations & Identities

Contents

- ★ 3.6.1 Simple Identities
- ★ 3.6.2 Double Angle Formulae
- ✤ 3.6.3 Relationship Between Trigonometric Ratios
- ✤ 3.6.4 Linear Trigonometric Equations
- ✗ 3.6.5 Quadratic Trigonometric Equations



3.6.1 Simple Identities

Simple Identities

What is a trigonometric identity?

- Trigonometric identities are statements that are true for all values of X or heta
- They are used to help simplify trigonometric equations before solving them
- Sometimes you may see identities written with the symbol =
 - This means 'identical to'

What trigonometric identities do I need to know?

• The two trigonometric identities you must know are

$$\tan \theta = \frac{\sin \theta}{\cos \theta}$$

- This is the identity for tan θ
- $\sin^2\theta + \cos^2\theta = 1$
 - This is the Pythagorean identity
 - Note that the notation $\sin^2\theta$ is the same as $(\sin\theta)^2$
- Both identities can be found in the formula booklet
- Rearranging the second identity often makes it easier to work with
 - $\sin^2\theta = 1 \cos^2\theta$
 - $\cos^2\theta = 1 \sin^2\theta$

Where do the trigonometric identities come from?

- You do not need to know the proof for these identities but it is a good idea to know where they come from
- From SOHCAHTOA we know that

•
$$\sin \theta = \frac{\text{opposite}}{\text{hypotenuse}} = \frac{O}{H}$$

• $\cos \theta = \frac{\text{adjacent}}{\text{hypotenuse}} = \frac{A}{H}$

•
$$\tan \theta = \frac{\text{opposite}}{\text{adjacent}} = \frac{O}{A}$$

• The identity for $\tan \theta$ can be seen by diving $\sin \theta$ by $\cos \theta$

$$\frac{\sin\theta}{\cos\theta} = \frac{\frac{\theta}{H}}{\frac{A}{H}} = \frac{O}{A} = \tan\theta$$

 \mathbf{O}

• This can also be seen from the unit circle by considering a right-triangle with a hypotenuse of 1

Page 2 of 16



SaveMyExams

$$-\tan\theta = \frac{O}{A} = \frac{\sin\theta}{\cos\theta}$$

$$a = A = \cos \theta$$

- The Pythagorean identity can be seen by considering a right-triangle with a hypotenuse of 1
 - Then (opposite)² + (adjacent)² = 1
 - Therefore $\sin^2 \theta + \cos^2 \theta = 1$
- Considering the equation of the unit circle also shows the Pythagorean identity
 - The equation of the unit circle is $x^2 + y^2 = 1$
 - The coordinates on the unit circle are $(\cos \theta, \sin \theta)$
 - Therefore the equation of the unit circle could be written $\cos^2 \theta + \sin^2 \theta = 1$
- A third very useful identity is $\sin \theta = \cos (90^\circ \theta) \text{ or } \sin \theta = \cos (\frac{\pi}{2} \theta)$
 - This is not included in the formula booklet but is useful to remember

How are the trigonometric identities used?

- Most commonly trigonometric identities are used to change an equation into a form that allows it to be solved
- They can also be used to prove further identities such as the **double angle formulae**

🖸 Exam Tip

If you are asked to show that one thing is identical (≡) to another, look at what parts are missing – for example, if tan x has gone it must have been substituted



F Save My Exams Head to www.savemyexams.com for more awesome resources

Worked example

Show that the equation $2\sin^2 x - \cos x = 0$ can be written in the form $a\cos^2 x + b\cos x + c = 0$, where a, b and c are integers to be found.

 $2\sin^{2} \infty - \cos \infty = 0$ Equation has both sinx and cosx so will need changing before it can be solved. Use the identity $\sin^{2} \infty = 1 - \cos^{2} \infty$ Substitute : $2(1 - \cos^{2} \infty) - \cos \infty = 0$ Expand : $2 - 2\cos^{2} \infty - \cos \infty = 0$ Rearrange : $2\cos^{2} \infty + \cos \infty - 2 = 0$ a = 2, b = 1, c = -2



3.6.2 Double Angle Formulae

Double Angle Formulae

What are the double angle formulae?

- The double angle formulae for sine and cosine are:
 - $\sin 2\theta = 2\sin \theta \cos \theta$
 - $-\cos 2\theta = \cos^2 \theta \sin^2 \theta = 2\cos^2 \theta 1 = 1 2\sin^2 \theta$
- These can be found in the formula booklet
 - You do not need to know how to derive them

How are the double angle formulae used?

- Double angle formulae will often be used with...
 - ... trigonometry exact values
 - ... graphs of trigonometric functions
 - ... relationships between trigonometric ratios
- To help solve trigonometric equations which contain $\sin heta \cos heta$:
 - Substitute $\frac{1}{2}\sin 2\theta$ for $\sin \theta \cos \theta$
 - Solve for 2 heta, finding all values in the range for 2 heta
 - The range will need adapting for 2 heta
 - Find the solutions for heta
- To help solve trigonometric equations which contain $\sin 2 heta$ and $\sin heta$ or $\cos heta$
 - Substitute $2\sin\theta\cos\theta$ for $\sin2 heta$
 - Isolate all terms in heta
 - Factorise or use another identity to write the equation in a form which can be solved
- To help solve trigonometric equations which contain $\cos 2 heta$ and $\sin heta$ or $\cos heta$
 - Substitute either $2\cos^2 \theta 1$ or $1 2\sin^2 \theta$ for $\cos 2\theta$
 - Choose the trigonometric ratio that is already in the equation
 - Isolate all terms in heta
 - Solve
 - The equation will most likely be in the form of a quadratic
- Double angle formulae can be used in proving other trigonometric identities



Page 5 of 16

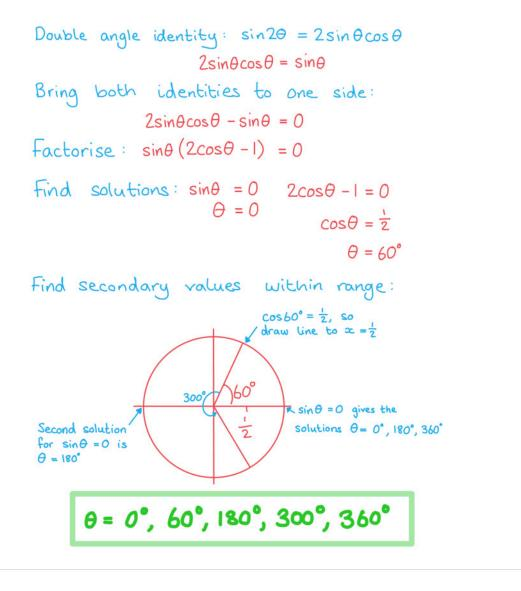
F Save My Exams Head to www.savemyexams.com for more awesome resources

💽 Exam Tip

- All these formulae are in the Topic 3: Geometry and Trigonometry section of the formula booklet
- If you are asked to show that one thing is identical (≡) to another, look at what parts are missing for example, if sinθ has disappeared you may want to choose the equivalent expression for cos2θ that does not include sinθ

Worked example

Without using a calculator, solve the equation $\sin 2\theta = \sin \theta$ for $0^{\circ} \le \theta \le 360^{\circ}$. Show all working clearly.





Page 6 of 16

3.6.3 Relationship Between Trigonometric Ratios

Relationship Between Trigonometric Ratios

What relationships between trigonometric ratios should I know?

- If you know a value for one trig ratio you can often use this to work out the value for the others without needing to find θ
- If you know that $\sin \theta = \frac{a}{b}$, where $a, b \in \mathbb{Z}^+$, you can:
 - Sketch a right-triangle with a opposite θ and b on the hypotenuse
 - Use Pythagoras' theorem to find the value of the adjacent side
 - Use SOHCAHTOA to find the values of $\cos \theta$ and $\tan \theta$
- If you know a value for $\sin \theta$ or $\cos \theta$ you can use the Pythagorean relationship
 - $\sin^2\theta + \cos^2\theta = 1$
 - to find the value of the other
- If you know a value for sin θ or cos θ you can use the double angle formulae to find the value of sin 2θ or cos 2θ
- If you know two out of the three values for $\sin \theta$, $\cos \theta$ or $\tan \theta$ you can use the identity in tan

$$\tan \theta = \frac{\sin \theta}{\cos \theta}$$

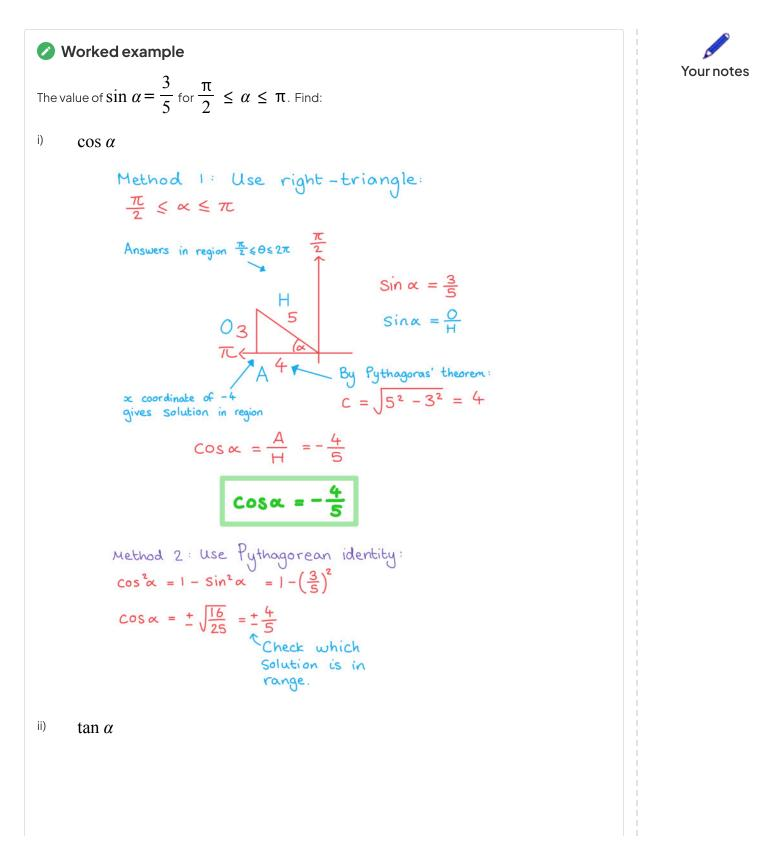
• to find the value of the third ratio

How do we determine whether a trigonometric ratio will be positive or negative?

- It is possible to determine whether a trigonometric ratio will be positive or negative by looking at the size of the angle and considering the **unit circle**
 - Angles in the range $0^{\circ} < \theta^{\circ} < 90^{\circ}$ will be positive for all three ratios
 - Angles in the range 90° < θ ° < 180° will be positive for sin and negative for cos and tan
 - Angles in the range $180^\circ < \theta^\circ < 270^\circ$ will be positive for tan and negative for sin and cos
 - Angles in the range $270^{\circ} < \theta^{\circ} < 360^{\circ}$ will be positive for cos and negative for sin and tan
- The ratios for angles of 0°, 90°, 180°, 270° and 360° are either 0, 1, -1 or undefined
 - You should know these ratios or know how to derive them without a calculator

💽 Exam Tip

• Being able to sketch out the unit circle and remembering CAST can help you to find all solutions to a problem in an exam question



Your notes

Use
$$\tan \alpha = \frac{\sin \alpha}{\cos \alpha} = \frac{\frac{3}{5}}{-\frac{4}{5}} = -\frac{3}{4}$$

Check if $\tan \alpha = -\frac{3}{4}$ is in the correct range
for $\frac{\pi}{2} \le \alpha \le \pi$:
 $\tan \alpha$ is negative
 $\pi = -\frac{3}{4}$
 $\tan \alpha = -\frac{3}{4}$

iii) $\sin 2\alpha$

Double angle identity: $\sin 2\theta = 2\sin\theta\cos\theta$ $\sin 2\alpha = 2\sin\alpha\cos\alpha$ $= 2(\frac{3}{5})(-\frac{4}{5})$ $= -\frac{24}{25}$ $\sin 2\alpha = -\frac{24}{25}$

iv) $\cos 2\alpha$

Double angle identity:
$$\cos 2\alpha = \cos^{2} \alpha - \sin^{2} \alpha$$

 $\cos 2\alpha = \left(-\frac{4}{5}\right)^{2} - \left(\frac{3}{5}\right)^{2} = \frac{7}{25}$
 $\cos 2\alpha = \frac{7}{25}$
 $\tan 2\alpha$
Using identity $\tan \theta = \frac{\sin \theta}{\cos \theta}$
 $\tan 2\alpha = \frac{\sin 2\alpha}{\cos 2\alpha} = \frac{-\frac{24}{25}}{\frac{7}{25}} = -\frac{24}{7}$
 $\tan 2\alpha = \frac{-24}{7}$

V)

3.6.4 Linear Trigonometric Equations

Trigonometric Equations: sinx = k

How are trigonometric equations solved?

- Trigonometric equations can have an infinite number of solutions
 - For an equation in sin or cos you can add 360° or 2π to each solution to find more solutions
 - For an equation in tan you can add 180° or π to each solution
- When solving a trigonometric equation you will be given a range of values within which you should find all the values
- Solving the equation normally and using the inverse function on your calculator or your knowledge of exact values will give you the primary value
- The **secondary values** can be found with the help of:
 - The unit circle
 - The graphs of trigonometric functions

How are trigonometric equations of the form sin x = k solved?

- It is a good idea to sketch the graph of the trigonometric function first
 - Use the given range of values as the domain for your graph
 - The intersections of the graph of the function and the line y = k will show you
 - The location of the solutions
 - The number of solutions
 - You will be able to use the symmetry properties of the graph to find all secondary values within the given range of values
- The method for finding secondary values are:
 - For the equation $\sin x = k$ the primary value is $x_1 = \sin^{-1} k$
 - A secondary value is $x_2 = 180^\circ \sin^{-1}k$
 - Then all values within the range can be found using $x_1 \pm 360n$ and $x_2 \pm 360n$ where $n \in \mathbb{N}$
 - For the equation $\cos x = k$ the primary value is $x_1 = \cos^{-1} k$
 - A secondary value is x₂ = cos⁻¹ k
 - Then all values within the range can be found using $x_1\pm 360n$ and
 - $x_2 \pm 360$ n where $n \in \mathbb{N}$
 - For the equation $\tan x = k$ the primary value is $x = \tan^{-1} k$
 - All secondary values within the range can be found using x ± 180n where $n \in \mathbb{N}$



Page 11 of 16

😧 Exam Tip

- If you are using your GDC it will only give you the principal value and you need to find all other solutions for the given interval
- Sketch out the CAST diagram and the trig graphs on your exam paper to refer back to as many times as you need to

Worked example

Solve the equation $2\cos x = -1$, finding all solutions in the range $-\pi \le x \le \pi$.

Isolate
$$\cos x : \cos x = -\frac{1}{2}$$

 $x = \cos^{-1}(-\frac{1}{2})$
Use GDC or
knowledge of $= \frac{2\pi}{3}$ Primary value
exact values $= \frac{2\pi}{3}$ Primary value
Find secondary values:
 $2\pi - \frac{2\pi}{3} = \frac{4\pi}{3}$
 $\pi - \frac{0.5}{3} = \frac{2\pi}{3}$
Working with
 $\cos x$ so find
 $x - \operatorname{coordinate}$
 $\frac{2\pi}{3} \pm 2\pi\pi$ and $\frac{4\pi}{3} \pm 2\pi\pi$

Find all answers in range $-\pi \leq \infty \leq 3\pi$

$$-\frac{2\pi}{3}$$
, $\frac{2\pi}{3}$, $\frac{4\pi}{3}$, $\frac{8\pi}{3}$



Page 12 of 16

Trigonometric Equations: sin(ax + b) = k

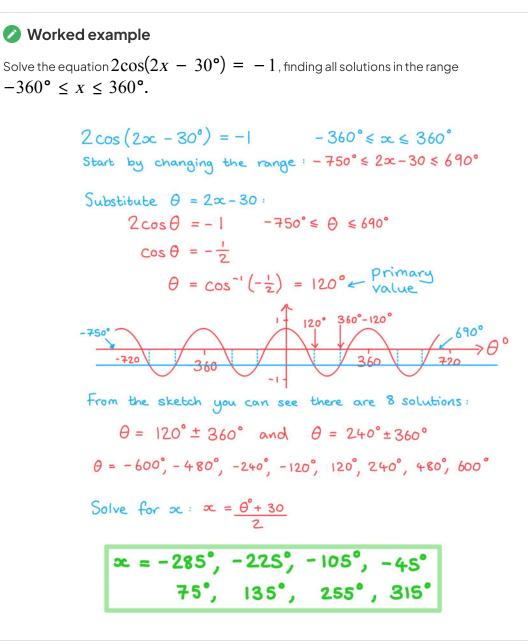
How can I solve equations with transformations of trig functions?

- Trigonometric equations in the form sin(ax + b) can be solved in more than one way
- The easiest method is to consider the transformation of the angle as a substitution
 - For example let u = ax + b
- Transform the given interval for the solutions in the same way as the angle
 - For example if the given interval is $0^{\circ} \le x \le 360^{\circ}$ the new interval will be
 - $(a(0^\circ) + b) \le u \le (a(360^\circ) + b)$
- Solve the function to find the primary value for *u*
- Use either the unit circle or sketch the graph to find all the other solutions in the range for u
- Undo the substitution to convert all of the solutions back into the corresponding solutions for x
- Another method would be to sketch the transformation of the function
 - If you use this method then you will not need to use a substitution for the range of values

💽 Exam Tip

- If you transform the interval, remember to convert the found angles back to the final values at the end!
- If you are using your GDC it will only give you the principal value and you need to find all other solutions for the given interval
- Sketch out the CAST diagram and the trig graphs on your exam paper to refer back to as many times as you need to





3.6.5 Quadratic Trigonometric Equations

Quadratic Trigonometric Equations

How are quadratic trigonometric equations solved?

- A quadratic trigonometric equation is one that includes either $\sin^2 heta$, $\cos^2 heta$ or $\tan^2 heta$
- Often the identity $\sin^2 \theta + \cos^2 \theta = 1$ can be used to rearrange the equation into a form that is possible to solve
 - If the equation involves both sine and cosine then the **Pythagorean identity** should be used to write the equation in terms of just one of these functions
- Solve the **quadratic equation** using your GDC, the quadratic equation or factorisation
 - This can be made easier by changing the function to a single letter
 - Such as changing $2\cos^2 \theta 3\cos \theta 1 = 0$ to $2c^2 3c 1 = 0$
- A quadratic can give up to two solutions
 - You must consider both solutions to see whether a real value exists
 - Remember that solutions for $\sin \theta = k$ and $\cos \theta = k$ only exist for $-1 \le k \le 1$
 - Solutions for $\tan \theta = k$ exist for all values of k
- Find all solutions within the given interval
 - There will often be more than two solutions for one quadratic equation
 - The best way to check the number of solutions is to sketch the graph of the function

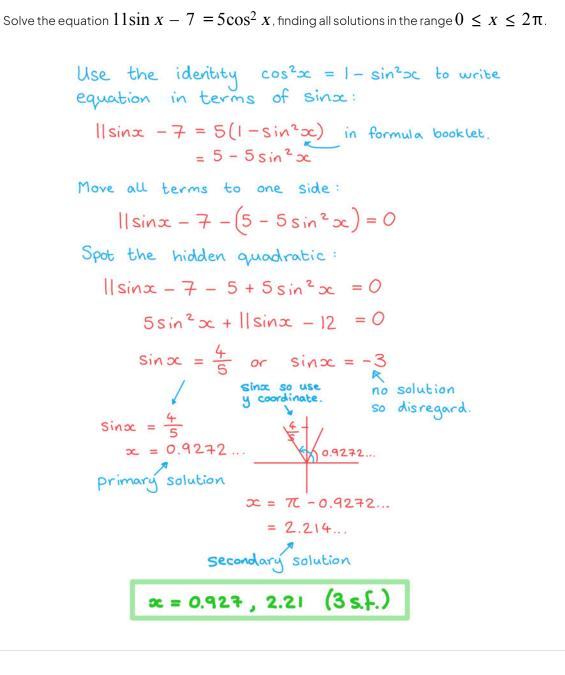
😧 Exam Tip

- Sketch the trig graphs on your exam paper to refer back to as many times as you need to!
- Be careful to make sure you have found **all** of the solutions in the given interval, being supercareful if you get a negative solution but have a positive interval



Save My Exams

Head to www.savemyexams.com for more awesome resources



Worked example

